The **irace** Package: User Guide

Manuel López-Ibáñez, Leslie Pérez Cáceres, Jérémie Dubois-Lacoste, Thomas Stützle and Mauro Birattari IRIDIA, CoDE, Université Libre de Bruxelles, Brussels, Belgium

Version 4.1, December 13, 2024

Contents

1	Gen 1.1 1.2 1.3	Background	4 4 4					
2	Bef	ore starting	5					
3	Inst	allation	5					
	3.1	System requirements	5					
	3.2	irace installation	5					
		3.2.1 Install automatically within R	6					
			6					
		3.2.3 Local installation	6					
		3.2.4 Testing the installation and invoking irace	7					
4	Running irace 8							
	4.1	Step-by-step setup guide	8					
	4.2	Setup example for ACOTSP	. 1					
5	Def	ning a configuration scenario 1	2					
	5.1	Target algorithm parameters	2					
		5.1.1 Parameter types	2					
		5.1.2 Parameter domains	3					
		5.1.3 Parameter dependent domains	3					
		5.1.4 Conditional parameters	4					
		5.1.5 Forbidden parameter configurations	4					
		5.1.6 Global options	4					
		5.1.7 Parameter file format	5					
		5.1.8 Parameters R format	5					
	5.2	Target algorithm runner	7					
		5.2.1 Target runner as an executable program	7					
		5.2.2 Target runner as an R function	8					
	5.3	Target evaluator	9					

		5.3.1 Target evaluator executable program 5.3.2 Target evaluator R function Training instances Initial configurations Repairing configurations	20 20 21 22 22
6	Paral	llelization	23
7	Testi	ng (Validation) of configurations	25
8	Reco	vering irace runs	26
9	Outp 9.1 9.2 9.3	Text output	27 27 31 40
10		·	
10	$\begin{array}{c} 10.1 \\ 10.2 \\ 10.3 \\ 10.4 \\ 10.5 \\ 10.6 \\ 10.7 \\ 10.8 \\ 10.9 \\ 10.10 \end{array}$	Tuning budget	43 44 44 46 47 47 48 49 50 52 52
11	List o	of command-line and scenario options General options	53 54
	11.2 11.3 11.4 11.5 11.6 11.7 11.8 11.9 11.10 11.11	Elitist irace Internal irace options Target algorithm parameters Target algorithm execution Initial configurations Training instances Tuning budget Statistical test Adaptive capping	55 55 56 56 58 58 59 59 60 60
12	_		61
	12.1 12.2 12.3 12.4	Is irace minimizing or maximizing the output of my algorithm?	61 61 61

12.5	irace seems to run forever without any progress, is this a bug?	62			
12.6	My program may be buggy and run into an infinite loop. Is it possible to set a				
	maximum timeout?	63			
12.7	When using the mpi option, irace is aborted with an error message indicating				
	that a function is not defined. How to fix this?	63			
$12.8 \\ 12.9$	Error: 4 arguments passed to .Internal(nchar) which requires 3 Warning: In read.table(filename, header = TRUE, colClasses = "character", :	64			
	incomplete final line found by	64			
12.10	How are relative filesystem paths interpreted by irace ?	64			
12.11	My parameter space is small enough that irace could generate all possible configurations; however, irace generates repeated configurations and/or does not				
	generate some of them. Is this a bug?	64			
12.12	On Windows and using target-runner.py (a Python file), I get the error target-runner.py is not executable	65			
12.13	Error in socketConnection(): can not open the connection	65			
	irace does not print the call to the target-runner with -debug-level 2 when using				
	the –parallel option	65			
13 Resources and contact information 14 Acknowledgements					
	14 Acknowledgements 66				
Bibliogr	aphy	66			
Appendi	ix A Installing R	68			
A.1	GNU/Linux	68			
A.2	OS X	68			
A.3	Windows	68			
Append	ix B targetRunner troubleshooting checklist	68			
Append	ix C targetEvaluator troubleshooting checklist	71			
Append	Appendix D Glossary				
$\mathbf{A}_{\mathbf{ppend}}$	ix E NEWS	72			

1 General information

1.1 Background

The **irace** package implements an *iterated racing* procedure, which is an extension of Iterated F-race (I/F-Race) [3]. The main use of **irace** is the automatic configuration of optimization and decision algorithms, that is, finding the most appropriate settings of an algorithm given a set of instances of a problem. However, it may also be useful for configuring other types of algorithms when performance depends on the used parameter settings. It builds upon the **race** package by Birattari and it is implemented in R. The **irace** package is available from CRAN:

https://cran.r-project.org/package=irace

More information about irace is available at https://mlopez-ibanez.github.io/irace.

1.2 Version

The current version of the **irace** package is 4.1. Previous versions of the package can also be found in the CRAN website.

The algorithm underlying the current version of **irace** and its motivation are described by López-Ibáñez et al. [12]. The **adaptive capping mechanism** available from version 3.0 is described by Pérez Cáceres et al. [15]. Details of the implementation before version 2.0 can be found in a previous technical report [11].



Versions of irace before 2.0 are not compatible with the file formats detailed in this document.

1.3 License

The **irace** package is Copyright © 2024 and distributed under the GNU General Public License version 3.0 (http://www.gnu.org/licenses/gpl-3.0.en.html). The **irace** package is free software (software libre): You can redistribute it and/or modify it under the terms of the GNU General Public License as published by the Free Software Foundation, either version 3 of the License, or (at your option) any later version.

The **irace** package is distributed in the hope that it will be useful, but WITHOUT ANY WARRANTY; without even the implied warranty of MERCHANTABILITY or FITNESS FOR A PARTICULAR PURPOSE.

Please be aware that the fact that this program is released as Free Software does not excuse you from scientific propriety, which obligates you to give appropriate credit! If you write a scientific paper describing research that made substantive use of this program, it is your obligation as a scientist to (a) mention the fashion in which this software was used in the Methods section; (b) mention the algorithm in the References section. The appropriate citation is:

Manuel López-Ibáñez, Jérémie Dubois-Lacoste, Leslie Pérez Cáceres, Thomas Stützle, and Mauro Birattari. The **irace** package: Iterated Racing for Automatic Algorithm Configuration. *Operations Research Perspectives*, 3:43–58, 2016. doi: 10.1016/j.orp.2016.09.002

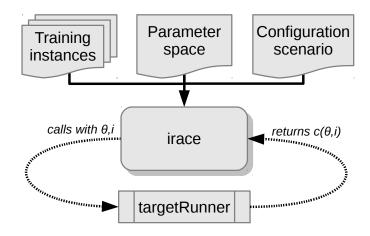


Figure 1: Scheme of irace flow of information.

2 Before starting

The **irace** package provides an automatic configuration tool for tuning optimization algorithms, that is, automatically finding good configurations for the parameters values of a (target) algorithm saving the effort that normally requires manual tuning.

Figure 1 gives a general scheme of how **irace** works. **Irace** receives as input a parameter space definition corresponding to the parameters of the target algorithm that will be tuned, a set of instances for which the parameters must be tuned for and a set of options for **irace** that define the configuration scenario. Then, **irace** searches in the parameter search space for good performing algorithm configurations by executing the target algorithm on different instances and with different parameter configurations. A **targetRunner** must be provided to execute the target algorithm with a specific parameter configuration (θ) and instance (i). The **targetRunner** function (or program) acts as an interface between the execution of the target algorithm and **irace**: It receives the instance and configuration as arguments and must return the evaluation of the execution of the target algorithm.

The following user guide contains guidelines for installing **irace**, defining configuration scenarios, and using **irace** to automatically configure your algorithms.

3 Installation

3.1 System requirements

- R (version ≥ 3.2.0) is required for running irace, but you don't need to know the R language to use it. R is freely available and you can download it from the R project website (https://www.r-project.org). See Appendix A for a quick installation guide of R.
- For GNU/Linux and OS X, the command-line executable parallel-irace requires GNU
 Bash. Individual examples may require additional software.

3.2 irace installation

The **irace** package can be installed automatically within R or by manual download and installation. We advise to use the automatic installation unless particular circumstances do not allow it. The

instructions to install irace with the two mentioned methods are the following:

3.2.1 Install automatically within R

Execute the following line in the R console to install the package:

```
install.packages("irace")
```

Select a mirror close to your location, and test the installation in the R console with:

```
library("irace")
q() # To exit R
```

Alternatively, within the R graphical interface, you may use the Packages and data->Package installer menu on OS X or the Packages menu on Windows.

3.2.2 Manual download and installation

From the **irace** package CRAN website (https://cran.r-project.org/package=irace), download one of the three versions available depending on your operating system:

- irace_4.1.tar.gz (Unix/BSD/GNU/Linux)
- irace_4.1.tgz (OS X)
- irace_4.1.zip (Windows)

To install the package on GNU/Linux and OS X, you must execute the following command at the shell (replace <package> with the path to the downloaded file, either irace_4.1.tar.gz or irace_4.1.zip):

```
R CMD INSTALL <package>
```

To install the package on Windows, open R and execute the following line on the R console (replace <package> with the path to the downloaded file irace_4.1.zip):

```
install.packages("<package>", repos = NULL)
```

If the previous installation instructions fail because of insufficient permissions and you do not have sufficient admin rights to install **irace** system-wide, then you need to force a local installation.

3.2.3 Local installation

Let's assume you wish to install **irace** on a path denoted by <code><R_LIBS_USER></code>, which is a filesystem path for which you have sufficient rights. This directory **must** exist before attempting the installation. Moreover, you must provide to R the path to this library when loading the package. However, the latter can be avoided by adding the path to the system variable <code>R_LIBS</code> or to the R internal variable <code>.libPaths</code>, as we will see below.

On GNU/Linux or OS X, execute the following commands to install the package on a local directory:

¹On Windows, see also https://cran.r-project.org/bin/windows/base/rw-FAQ.html#I-don_0027t-have-permission-to-write-to-the-R_002d3_002e3_002e1_005clibrary-directory.

```
export R_LIBS_USER="<R_LIBS_USER>"
# Create R_LIBS_USER if it doesn't exist
mkdir $R_LIBS_USER
# Replace <package> with the path to the downloaded file.
R CMD INSTALL --library=$R_LIBS_USER <package>
# Tell R where to find R_LIBS_USER
export R_LIBS=${R_LIBS_USER}:${R_LIBS}
```

On Windows, you can install the package on a local directory by executing the following lines in the R console:

```
# Replace <package> with the path to the downloaded file.
# Replace <R_LIBS_USER> with the path used for installation.
install.packages("<package>", repos = NULL, lib = "<R_LIBS_USER>")
# Tell R where to find R_LIBS_USER.
# This must be executed for every new session.
.libPaths(c("<R_LIBS_USER>", .libPaths()))
```

3.2.4 Testing the installation and invoking irace

Once **irace** has been installed, load the package and test that the installation was successful by opening an R console and executing:

```
# Load the package
library("irace")
# Obtain the installation path
system.file(package = "irace")
```

The last command must print out the filesystem path where **irace** is installed. In the remainder of this guide, the variable \$IRACE_HOME is used to denote this path. When executing any provided command that includes the \$IRACE_HOME variable do not forget to replace this variable with the installation path of **irace**.

On GNU/Linux or OS X, you can let the operating system know where to find **irace** by defining the \$IRACE_HOME variable and adding it to the system PATH. Append the following commands to ~/.bash_profile, ~/.bashrc or ~/.profile:

```
# Replace <IRACE_HOME> with the irace installation path
export IRACE_HOME=<IRACE_HOME>
export PATH=${IRACE_HOME}/bin/:$PATH
# Tell R where to find R_LIBS_USER
# Use the following line only if local installation was forced
export R_LIBS=${R_LIBS_USER}:${R_LIBS}
```

Then, open a new terminal and launch irace as follows:

```
irace --help
```

On Windows, you need to add both R and the installation path of **irace** to the environment variable PATH. To edit the PATH, search for "Environment variables" in the control panel, edit PATH and add a string similar to $C:\R_PATH \in C:\IRACE_HOME \in \ACC_HOME \in R_PATH$ is the

installation path of R and IRACE_HOME is the installation path of **irace**. If **irace** was installed locally, you also need to edit the environment variable R_LIBS to add R_LIBS_USER. Then, open a new terminal (run program cmd.exe) and launch **irace** as:

```
irace.exe --help
```

Alternatively, you may directly invoke irace from within the R console by executing:

```
library("irace")
irace_cmdline("--help")
```

4 Running irace

Before performing the tuning of your algorithm, it is necessary to define a tuning scenario that will give **irace** all the necessary information to optimize the parameters of the algorithm. The tuning scenario is composed of the following elements:

- 1. Target algorithm parameter description (see Section 5.1).
- 2. Target algorithm runner (see Section 5.2).
- 3. Training instances list (see Section 5.4)
- 4. **irace** options (see Section 11).
- 5. Optional: Initial configurations (see Section 5.5).
- 6. Optional: Target algorithm evaluator (see Section 5.3).

These scenario elements can be provided as plain text files or as R objects. This user guide provides examples of both types, but we advise the use of plain text files, which we consider the simpler option.

For a step-by-step guide to create the scenario elements for your target algorithm continue to Section 4.1. For an example execution of **irace** using the **ACOTSP** scenario go to Section 4.2.

4.1 Step-by-step setup guide

This section provides a guide to setup a basic execution of **irace**. The template files provided in the package (**\$IRACE_HOME/templates**) will be used as basis for creating your new scenario. Please follow carefully the indications provided in each step and in the template files used; if you have doubts check the sections that describe each option in detail.

1. Create a directory (e.g., ./tuning/) for the scenario setup. This directory will contain all the files that describe the scenario. On GNU/Linux or OS X, you can do this as follows:

```
mkdir ./tuning
cd ./tuning
```

2. Initialize the tuning directory with template config files. On GNU/Linux or OS X, you can do this as follows:

irace --init

- 3. Define the target algorithm parameters to be tuned by following the instructions in parameters.txt. Available parameter types and other guidelines can be found in Section 5.1.
- 4. Optional: Define the initial parameter configuration(s) of your algorithm, which allows you to provide good starting configurations (if you know some) for the tuning. Follow the instructions in configurations.txt and set configurationsFile="configurations.txt" in scenario.txt. More information in Section 5.5. If you do not need to define initial configurations remove this file from the directory.
- 5. Place the instances you would like to use for the tuning of your algorithm in the folder ./tuning/Instances/. In addition, you can create a file (e.g., instances-list.txt) that specifies which instances from that directory should be run and which instance-specific parameters to use. To use such an instance file, set the appropriate option in scenario.txt, e.g., trainInstancesFile = "instances-list.txt". See Section 5.4 for guidelines.
- 6. Uncomment and assign in scenario.txt only the options for which you need a value different from the default. Some common options that you might want to adjust are:
 - execDir (--exec-dir): the directory in which irace will execute the target algorithm; the default value is the current directory.
 - maxExperiments (--max-experiments): the maximum number of executions of the target algorithm that **irace** will perform.
 - maxTime (--max-time): maximum total execution time in seconds for the executions of targetRunner. In this case, targetRunner must return two values: cost and time. Note that you must provide either maxTime or maxExperiments.
 - trainInstancesDir (--train-instances-dir): set to ./Instances if you put the training instances in that folder as instructed above.
 - For setting the tuning budget, see Section 10.1. For more information on **irace** options and their default values, see Section 11.
- 7. Modify the target-runner script to run your algorithm. This script must execute your algorithm with the parameters and instance specified by irace and return the evaluation of the execution and optionally the execution time (cost [time]). When the maxTime option is used, returning time is mandatory. The target-runner template is written in GNU Bash scripting language, which can be executed easily in GNU/Linux and OS X systems. However, you may use any other programming language. We provide examples written in Python, MATLAB and other languages in \$IRACE_HOME/examples/. Follow these instructions to adjust the given target-runner template to your algorithm:
 - (a) Set the EXE variable with the path to the executable of the target algorithm.
 - (b) Set the FIXED_PARAMS if you need extra arguments in the execution line of your algorithm. An example could be the time that your algorithm is required to run (FIXED_PARAMS="--time 60") or the number of evaluations required (FIXED_PARAMS= "--evaluations 10000").
 - (c) The line provided in the template executes the executable described in the EXE variable.
 - \$EXE \${FIXED_PARAMS} -i \${INSTANCE} --seed \${SEED} \${CONFIG_PARAMS}

You must change this line according to the way your algorithm is executed. In this example, the algorithm receives the instance to solve with the flag -i and the seed of the random number generator with the flag --seed. The variable CONFIG_PARAMS adds to the command line the parameters that **irace** has given for the execution. You must set the command line execution as needed. For example, the instance might not need a flag and might need to be the first argument:

```
$EXE ${INSTANCE} ${FIXED PARAMS} --seed ${SEED} ${CONFIG PARAMS}
```

The output of your algorithm is saved to the file defined in the \$STDOUT variable, and error output is saved in the file given by \$STDERR. The line:

```
if [ -s "$STDOUT" ]; then
```

checks if the file containing the output of your algorithm is not empty. The example provided in the template assumes that your algorithm prints in the last output line the best result found (only a number). The line:

```
COST=$(cat ${STDOUT} | grep -e '^[[:space:]]*[+-]\?[0-9]' | cut -f1)
```

parses the output of your algorithm to obtain the result from the last line. The target-runner script must print only one number. In the template example, the result is printed with echo "\$COST" (assuming maxExperiments is used) and the generated files are deleted (you may remove that line if you wish to keep them).



The target-runner script must be an executable file, unless you specify targetRunnerLauncher.

You can test the target runner from the R console by checking the scenario as explained earlier in Section 4.

If you have problems related to the target-runner script when executing **irace**, see Appendix B for a check list to help diagnose common problems. For more information about the targetRunner, please see Section 5.2,

- 8. Optional: Modify the target-evaluator file. This is rarely needed and the target-runner template does not use it. Section 5.3 explains when a targetEvaluator is needed and how to define it.
- 9. The **irace** executable provides an option (--check) to check that the scenario is correctly defined. We recommend to perform a check every time you create a new scenario. When performing the check, **irace** will verify that the scenario and parameter definitions are correct and will test the execution of the target algorithm. To check your scenario execute the following commands:
 - From the command-line (on Windows, execute irace.bat):

```
# $IRACE_HOME is the installation directory of irace.
$IRACE_HOME/bin/irace --scenario scenario.txt --check
```

• Or from the R console:

- 10. Once all the scenario elements are prepared you can execute **irace**, either using the command-line wrappers provided by the package or directly from the R console:
 - From the command-line console, call the command (on Windows, you should execute irace.exe):

```
cd ./tuning/
# $IRACE_HOME is the installation directory of irace
# By default, irace reads scenario.txt, you can specify a different file
# with --scenario.
$IRACE_HOME/bin/irace
```

For this example, we assume that the needed scenario files have been set properly in the scenario.txt file using the options described in Section 11. Most irace options can be specified in the command line or directly in the scenario.txt file.

• From the R console, evaluate:

This will perform one run of **irace**. See the output of **irace** --help in the command-line or **irace_cmdline("--help")** in R for quick information on additional **irace** options. For more information about **irace** options, see Section 11.



Command-line options override the same options specified in the scenario.txt file.

4.2 Setup example for ACOTSP

The ACOTSP tuning example can be found in the package installation in the folder \$IRACE_HOME/examples/acotsp. Other example scenarios can be found in the same folder. More examples of tuning scenarios can be found in the Algorithm Configuration Library (AClib, http://www.aclib.net/).

In this section, we describe how to execute the **ACOTSP** scenario. If you wish to start setting up your own scenario, continue to the next section. For this example, we assume a GNU/Linux system such as Ubuntu with a working C compiler such as gcc. To execute this scenario follow these steps:

1. Create a directory for the tuning (e.g., ./tuning/) and copy the example scenario files located in the examples folder to the created directory:

```
mkdir ./tuning
cd ./tuning
# $IRACE_HOME is the installation directory of irace.
cp $IRACE_HOME/examples/acotsp/* ./tuning/
```

- 2. Download the training instances from https://iridia.ulb.ac.be/supp/IridiaSupp2016-003/index.html to the ./tuning/ directory.
- 3. Create the instance directory (e.g., ./tuning/Instances) and decompress the instance files on it.

```
mkdir ./tuning/Instances/
cd ./tuning/
tar -xvf tsp-instances-training.tar.bz2 Instances/
```

4. Download the **ACOTSP** software from http://www.aco-metaheuristic.org/aco-code/ to the ./tuning/ directory and compile it.

```
cd ./tuning/
tar -xvf ACOTSP-1.03.tgz
cd ./tuning/ACOTSP-1.03
make
```

5. Create a directory for executing the experiments and execute **irace**:

```
mkdir ./tuning/acotsp-arena/
cd ./tuning/
# $IRACE_HOME is the installation directory of irace.
$IRACE_HOME/bin/irace
```

Or you can also execute **irace** from the R console using:

```
library("irace")
setwd("./tuning/")
irace_cmdline()
```

5 Defining a configuration scenario

5.1 Target algorithm parameters

The parameters of the target algorithm are defined by a parameter file as described in Section 5.1.7. Optionally, when executing **irace** from the R console, the parameters can be specified directly as an R object (see Section 5.1.8). For defining your parameters follow the guidelines provided in the following sections.

5.1.1 Parameter types

Each target parameter has an associated type that defines its domain and the way **irace** handles them internally. Understanding the nature of the domains of the target parameters is important to select appropriate types. The four basic types supported by **irace** are the following:

• Real parameters are numerical parameters that can take floating-point values within a given range. The range is specified as an interval '(<lower bound>,<upper bound>)'. This interval is closed, that is, the parameter value may eventually be one of the bounds. The possible

values are rounded to a number of decimal places specified by the global option digits (Section 5.1.6). For example, given the default number of digits of 4, the values 0.12345 and 0.12341 are both rounded to 0.1234. Selected real-valued parameters can be optionally sampled on a logarithmic scale (base e).

- *Integer* parameters are numerical parameters that can take only integer values within the given range. Their range is specified as the range of real parameters and they can also be optionally sampled on a logarithmic scale (base *e*).
- Categorical parameters are defined by a set of possible values specified as '(<value 1>, ...,
 <value n>)'. The values are quoted or unquoted character strings. Empty strings and strings containing commas or spaces must be quoted.
- Ordinal parameters are defined by an ordered set of possible values in the same format as for
 categorical parameters. They are handled internally as integer parameters, where the integers
 correspond to the indexes of the values.

Boolean (or logical) parameters are best encoded as categorical ones with just two values rather than integer ones with domain (0,1). Some boolean parameters take an explicit value (0/1 or true/false) such as:

dlb "--dlb " c (0, 1)

Others are switches whose presence activates the parameter:

dlb "" c ("", "--dlb")

5.1.2 Parameter domains

For each target parameter, an interval or a set of values must be defined according to its type, as described above. There is no limit for the size of the set or the length of the interval, but keep in mind that larger domains could increase the difficulty of the tuning task. Choose always values that you consider relevant for the tuning. In case of doubt, we recommend to choose larger intervals, as occasionally best parameter settings may be not intuitive a priori. All intervals are considered as closed intervals.

It is possible to define parameters that will have always the same value. Such "fixed" parameters will not be tuned but their values are used when executing the target algorithm and they are affected by constraints defined on them. All fixed parameters must be defined as categorical parameters and have a domain of one element.

5.1.3 Parameter dependent domains

Domains that are dependent on the values of other parameters can be specified only for numerical parameters (both integer and real). To do so, the dependent domain must be expressed in function of another parameter, which must be a numerical parameter. The expression that defines a dependency must be written between quotes: (value, "expression") or ("expression", value) or ("expression", "expression").

The expressions can only use the following operators and R functions: +, -, *, /, %, min, max, round, floor, ceiling, trunc. If you need to use an operator or function not listed here, please contact us.



The user must ensure that the defined domain is valid at all times since **irace** currently is not able to detect possible invalid domains based on the expressions provided.

If you have a parameter p2 that is just a transformation of another p1, then instead of using a dependent domain (left-hand side of the following example), it will be better to create a dummy parameter that controls the transformation (right-hand side) and do the transformation within target-runner. For example:

```
# With dependent domains
p1 "" r (0, 100)
p2 "" r ("p1", "p1 + 10")

# With a dummy parameter
p1 "" r (0, 100)
p2dum "" r (0, 100)
```

and target-runner will compute $p2 = p2dum \cdot p1$.

5.1.4 Conditional parameters

Conditional parameters are active only when others have certain values. These dependencies define a hierarchical relation between parameters. For example, the target algorithm may have a parameter localsearch that takes values (sa,ts) and another parameter ts-length that only needs to be set if the first parameter takes precisely the value ts. Thus, parameter ts-length is conditional on localsearch == "ts".

5.1.5 Forbidden parameter configurations

A line containing just [forbidden] ends the list of parameters and starts the list of forbidden expressions. Each line is a logical expression (in R syntax) containing parameter names as defined by the parameterFile (Section 5.1), values and logical operators. For a list of R logical operators see:

https://stat.ethz.ch/R-manual/R-devel/library/base/html/Syntax.html

If **irace** generates a parameter configuration that makes any of the logical expressions evaluate to TRUE, then the configuration is considered forbidden and it is never evaluated. This is useful when some combination of parameter values could cause the target algorithm to crash, consume excessive CPU time or memory, or when it is known that they do no produce satisfactory results.



Initial configuration (Section 5.5) that are forbidden will be discarded with a warning.

If the forbidden constraints provided are too strict, irace may produce the following error:

irace tried 100 times to sample from the model a configuration not forbidden without success, perhaps your constraints are too strict?

In that case, it may be a good idea to reformulate the forbidden constraints as conditional parameters (Section 5.1.4), parameter-dependent domains (Section 5.1.3), repairing the configurations (Section 5.6) or post-processing within the target-algorithm (Section 10.7).

5.1.6 Global options

A line containing just [global] starts the definition of global options. The only global option currently implemented is digits, which controls the number of decimal digits for real valued parameters. Its default value is 4.

5.1.7 Parameter file format

For simplicity, the description of the parameters space is given as a table. Each line of the table defines a configurable parameter

```
<name> <label> <type> <domain> [ | <condition> ]
```

where each field is defined as follows:

<name> The name of the parameter as an unquoted alphanumeric string, e.g., 'ants'.

<label> A label for this parameter. This is a string that will be passed together with the parameter to targetRunner. In the default targetRunner provided with the package (Section 5.2), this is the command-line switch used to pass the value of this parameter, for instance '"--ants ".'

The value of the parameter is concatenated without separator to the label when invoking targetRunner, thus any whitespace in the label is significant. Following the same example, when parameter ants takes value 5, the default targetRunner will pass the parameter as "--ants 5".

<type> The type of the parameter, either integer, real, ordinal or categorical, given as a single letter: 'i', 'r', 'o' or 'c'. Numerical parameters can be sampled using a natural logarithmic scale with 'i,log' and 'r,log' (without spaces) for integer and real parameters, respectively.

<condition> An optional condition that determines whether the parameter is enabled or disabled, thus making the parameter conditional. If the condition evaluates to false, then no value is assigned to this parameter, and neither the parameter value nor the corresponding label are passed to targetRunner. The condition must follow the same syntax as those for specifying forbidden configurations (see below), that is, it must be a valid R logical expression². The condition may contain the name of other parameters as long as the dependency graph does not contain any cycle. Otherwise, irace will detect the cycle and stop with an error.



Categorical and ordinal parameters are always treated as strings. Given a parameter like: a "" c (0, 5, 10, 20)

then, a condition like a >10 will be true when a is 5, because comparisons between strings are lexicographic and "10" is sorted before "5". As a work-around, you can convert the string to numeric in the condition with as .numeric(a).

As an example, Figure 2 shows the parameters file of the ACOTSP scenario.

5.1.8 Parameters R format

The target parameters are stored in an R list that you can obtain from the R console using the following command:

```
parameters <- readParameters(file = "parameters.txt")</pre>
```

See the help of the readParameters function (?readParameters) for more information. The structure of the parameter list that is created is as follows:

²For a list of R operators see: https://stat.ethz.ch/R-manual/R-devel/library/base/html/Syntax.html

```
type values
# name
           switch
                                                     [conditions (using R syntax)]
algorithm
                                 (as,mmas,eas,ras,acs)
                           С
localsearch "--localsearch " c
                                 (0, 1, 2, 3)
           "--alpha "
                                 (0.00, 5.00)
alpha
                          r
           "--beta "
                                 (0.00, 10.00)
beta
                          r
           "--rho "
rho
                          r
                                 (0.01, 1.00)
           "--ants "
                                 (5, 100)
ants
                          i
                                 (5, 50)
           "--nnls "
                                                    | localsearch %in% c(1, 2, 3)
nnls
                           i
q0
           "--q0 "
                                 (0.0, 1.0)
                                                    | algorithm == "acs"
                           r
           "--dlb "
                                                    | localsearch %in% c(1,2,3)
dlb
                                 (0, 1)
                           С
           "--rasranks "
                            i
                                 (1, "ants")
                                                    | algorithm == "ras"
rasrank
elitistants "--elitistants " i
                                 (1, 750)
                                                    | algorithm == "eas"
[forbidden]
## Examples of valid logical operators are:
## == != >= <= > < & | ! %in%
(alpha == 0.0) & (beta == 0.0)
```

Figure 2: Parameter file (parameters.txt) for tuning ACOTSP.

```
Vector that contains the names of the parameters.
        names
        types
                Vector that contains the type of each parameter 'i', 'c', 'r', 'o'.
                Vector that contains the labels of the parameters. e.g., switches to be used
    switches
                for the parameters on the command line.
                List of vectors, where each vector may contain two values (minimum, maxi-
       domain
                mum) for real and integer parameters, or a set of values for categorical and
                ordinal parameters.
  conditions
                List of R logical expressions, with variables corresponding to parameter
                names.
                Logical vector that specifies which parameter is fixed and, thus, it does not
     isFixed
                need to be tuned.
                Vector that contains the transformation of each parameter. Currently, it can
   transform
                 take values ''', (no transformation, default) of ''log'' (natural logarithmic
                transformation).
nbParameters
                An integer, the total number of parameters.
                An integer, the number of parameters with a fixed value.
     nbFixed
  nbVariable
                Number of variable (i.e., to be tuned) parameters.
 isDependent
                Logical vector that specifies which parameter defines a dependent domain.
   forbidden
                List of R logical expressions that cannot evaluate to TRUE for any evaluated
                configuration.
```

The following example shows the structure of the parameters R object for the algorithm, ants and q0 parameters of the ACOTSP scenario:

```
> str(parameters, vec.len = 10)

Classes 'ParameterSpace', 'R6' <ParameterSpace>
   Public:
```

```
.params: list
as_character: function ()
clone: function (deep = FALSE)
conditions: list
depends: list
domains: list
forbid_configurations: function (x)
forbidden: NULL
get: function (x)
get_ordered: function ()
hierarchy: 1 1 2
initialize: function (..., forbidden = NULL, verbose = OL)
isFixed: FALSE FALSE FALSE
names: algorithm ants q0
names_fixed:
names_numeric: ants q0
names_variable: algorithm ants q0
nbFixed: 0
nbParameters: 3
nbVariable: 3
switches: -- --ants --q0
types: c i r
```

5.2 Target algorithm runner

The evaluation of a candidate configuration on a single instance is done by means of a user-given auxiliary program or, alternatively, a user-given R function. The function (or program name) is specified by the option targetRunner. The targetRunner must return the cost value (e.g., cost of the best solution found) of the evaluation; unless computing the cost requires information from all the configurations evaluated on an instance, e.g., when evaluating multi-objective algorithms with unknown normalisation bounds (see Section 5.3 for details).



The objective of **irace** is to minimize the cost value returned by the target algorithm. If you wish to maximize, you can multiply the cost by -1 before returning it to **irace**.

5.2.1 Target runner as an executable program

When targetRunner is an auxiliary executable program, it is invoked for each candidate configuration, passing as arguments:

<id_configuration> <id_instance> <seed> <instance> [bound] <configuration>

```
id_configuration an alphanumeric string that uniquely identifies a configuration;
id_instance an alphanumeric string that uniquely identifies an instance;
seed for the random number generator to be used for this evaluation,
ignore the seed for deterministic algorithms;
string giving the instance to be used for this evaluation;
bound optional execution time bound. Only provided when the boundMax option
is set in the scenario, see Section 10.3;
configuration the pairs parameter label-value that describe this candidate configuration.
Typically given as command-line switches to be passed to the executable
```

The experiment list shown in Section 5.2.2, would result in the following execution line:

```
target-runner 1 113 734718556 /home/user/instances/tsp/2000-533.tsp \
--eas --localsearch 0 --alpha 2.92 --beta 3.06 --rho 0.6 --ants 80
```

The command line switches that describe the candidate configuration are constructed by appending to each parameter label (switch), without separator, the value of the parameter, following the order given in the parameter table. The program targetRunner must print a real number, which corresponds to the cost measure of the candidate configuration for the given instance and optionally its execution time (mandatory when maxTime is used and/or when the capping option is enabled). The working directory of targetRunner is set to the execution directory specified by the option execDir. This allows the user to execute independent runs of irace in parallel using different values for execDir, without the runs interfering with each other.

5.2.2 Target runner as an R function

program.

When targetRunner is an R function, it is invoked for each candidate configuration as:

```
targetRunner(experiment, scenario)
```

where experiment is a list that contains information about configuration and instance to execute one experiment, and scenario is the scenario list. The structure of the experiment list is as follows:

```
id_configuration an alphanumeric string that uniquely identifies a configuration;
id_instance an alphanumeric string that uniquely identifies an instance;
seed seed to be used for this evaluation;
instance string giving the instance to be used for this evaluation;
bound optional execution time bound;
configuration 1-row data frame with a column per parameter name;
```

The following is an example of an experiment list for the ACOTSP scenario:

```
> print(experiment)

$id_configuration
[1] 1
```

```
$id_instance
[1] 48
$seed
[1] 1498426593
$configuration
 algorithm localsearch alpha beta rho ants nnls q0 dlb rasrank
   as 0 1 1 0.95 10
                                        NA NA <NA>
 elitistants time
1
        NA
$instance
[1] "./instances/2000-918.tsp"
$switches
      algorithm
                 localsearch
                                       alpha
                                                      beta
          "--" "--localsearch "
                                  "--alpha "
                                                   "--beta "
          rho ants
                                    nnls
                                                     q0
      "--rho "
                    "--ants "
                                   "--nnls "
                                                    "--q0 "
                    rasrank
          dlb
                                  elitistants
                                                      time
                 "--rasranks " "--elitistants "
       "--dlb "
                                                   "--time "
```

If you need the switches of each parameter (or any other information about the parameters), you can obtain it from scenario\$parameters.

You can find an example that calls MATLAB from R using this approach here: https://github.com/MLopez-Ibanez/irace/blob/master/inst/examples/matlab/scenario.txt.

If targetEvaluator is NULL, then the targetRunner function must return a list with at least one element "cost", the numerical value corresponding to the evaluation of the given configuration on the given instance. A cost of Inf is accepted and results in the immediate rejection of the configuration (see Section 10.8).

If the scenario option maxTime is non-zero or if the capping option is enabled, then the list must contain at least another element "time" that reports the execution time for this call to targetRunner.

The return list may also contain the following optional elements that are used by **irace** for reporting errors in targetRunner:

```
    error is a string used to report an error;
    outputRaw is a string used to report the raw output of calls to an external program or function;
    call is a string used to report how targetRunner called an external program or function;
```

5.3 Target evaluator

Normally, targetRunner returns the cost of the execution of a candidate configuration (see Section 5.2). However, there are cases when the cost evaluation must be delayed until all candidate configurations in a race have been executed on a instance.

The targetEvaluator option defines an auxiliary program (or an R function) that allows postponing the evaluations of the candidate configurations. For each instance seen, the program

targetEvaluator is only invoked after all the calls to targetRunner for all alive candidate configurations on the same instance have already finished.



When using targetEvaluator, targetRunner must not return the evaluation of the configuration. If maxTime is used, targetRunner must return only execution time.

As an example, <code>targetEvaluator</code> may be used to dynamically find normalization bounds for the output returned by an algorithm for each individual instance. In this case, <code>targetRunner</code> will save the output of the algorithm, then the first call to <code>targetEvaluator</code> will examine the output produced by all calls to <code>targetRunner</code> for the same instance, update the normalization bounds and return the normalized output. Subsequent calls to <code>targetEvaluator</code> for the same instance will simply return the normalized output.

A similar need arises when using quality measures for multi-objective optimization algorithms, such as the hypervolume, which typically require specifying reference points or sets. By using targetEvaluator, it is possible to dynamically compute the reference points or sets while irace is running. Examples are provided at examples/hypervolume. See also Section 10.2 for more information on how to tune multi-objective algorithms.

5.3.1 Target evaluator executable program

When targetEvaluator is an auxiliary executable program, it is invoked for each candidate with the following arguments:

```
<id_configuration> <id_instance> <seed> <instance> <num_configurations> <all_conf_id>

id_configuration an alphanumeric string that uniquely identifies a configuration;
    id_instance an alphanumeric string that uniquely identifies an instance;
    seed seed to be used for this evaluation;
    instance string giving the instance to be used for this evaluation;
num_configurations number of alive candidate configurations;
    all_conf_id list of IDs of the alive configurations separated by whitespace.
```

The targetEvaluator executable must print a numerical value corresponding to the cost measure of the candidate configuration on the given instance.

5.3.2 Target evaluator R function

When targetEvaluator is an R function, it is invoked for each candidate configuration as:

where experiment is a list that contains information about one experiment (see Section 5.2.2), num_configurations is the number of configurations alive in the race, all_conf_id is the vector of IDs of the alive configurations, scenario is the scenario list and target_runner_call is the string of the targetRunner execution line.

The function targetEvaluator must return a list with one element "cost", the numerical value corresponding to the cost measure of the given configuration on the given instance.

The return list may also contain the following optional elements that are used by **irace** for reporting errors in targetEvaluator:

```
    error is a string used to report an error;
    outputRaw is a string used to report the raw output of calls to an external program or function;
    call is a string used to report how targetEvaluator called an external program or function;
```

5.4 Training instances

The irace options trainInstancesDir and trainInstancesFile specify where to find the training instances. If you only set the value of trainInstancesDir (e.g., to ./Instances), irace will consider all files within that directory as training instances.

Otherwise, the value of trainInstancesFile may specify a text file. The format of this file is one instance per line. Within each line, elements separated by white-space will be parsed as separate arguments to be supplied to targetRunner. This allows defining instance-specific parameter settings. Quoted strings will be parsed as a single argument. The following example shows a training instance file for the ACOTSP scenario:

```
# Example training instances file
100/100-1_100-2.tsp --time 1
100/100-1_100-3.tsp --time 2
100/100-1_100-4.tsp --time 3
```

Figure 3: Training instances file for tuning **ACOTSP**.

The value of trainInstancesDir, if set, is always prefixed to the instance name, that is, the instances names are treated as relative to this directory. For example, given the above file as trainInstancesFile and trainInstancesDir="./Instances", then a possible invocation of targetRunner would be:

```
target-runner 1 4 5718 ./Instances/100/100-1_100-2.tsp --time 1 --alpha 2.92 ...
```

Training instances do not need to be files, **irace** just passes the elements of each line as arguments to **targetRunner**, thus each line may denote the name of a benchmark function or a label, plus instance-specific settings, that the target algorithm understands. Each line may even be the command-line parameters required to call an instance generator within **targetRunner**. When the instances do not represent actual files, then **trainInstancesDir** is usually set to the empty string (--train-instances-dir=""). For example,

```
# Example training instances file
rosenbrock_20 --function=12 --nvar 20
rosenbrock_30 --function=12 --nvar 30
rastrigin_20 --function=15 --nvar 20
rastrigin_30 --function=15 --nvar 30
```

Optionally, when executing **irace** from the R console, the list of instances might be provided explicitly by means of the variable **scenario\$instances**. Thus, the previous example would be equivalent to:

By default, **irace** assumes that the target algorithm is stochastic (the value of the option **deterministic** is 0), thus, the same configuration can be executed more than once on the same instance and obtain different results. In this case, **irace** generates pairs (**instance**, **seed**) by generating a random seed for each instance. In other words, configurations evaluated on the same instance use the same random seed. This is a well-known variance reduction technique called *common random numbers* [14]. If all available pairs are used within a run of **irace**, new pairs are generated with different seeds, that is, a configuration evaluated more than once per instance will use different random seeds.

If deterministic is set to 1, then each instance will be used at most once per race. This setting should only be used for target algorithms that do not have a stochastic behavior and, therefore, executing the target algorithm on the same instance several times with different seeds does not make sense.



If deterministic is active and the number of training instances provided to irace is less than firstTest (default: 5), no statistical test will be performed on the race.

Finally, **irace** randomly re-orders the sequence of instances provided. This random sampling may be disabled by using the option **sampleInstances** (--sample-instances 0) if keeping the order provided in the instance file is important.



We advise to always sample instances to prevent biasing the tuning due to the instance order. See also Section 10.5

5.5 Initial configurations

The scenario option **configurationsFile** allows specifying a text file that contains an initial set of configurations to start the execution of **irace**. If the number of initial configurations supplied in the file is less than the number of configurations required by **irace** in the first iteration, additional configurations will be sampled uniformly at random.

The format of the configurations file is one configuration per line, and one parameter value per column. The first line must give the parameter name corresponding to each column (names must match those given in the parameters file). Each configuration must satisfy the parameter conditions (NA should be used for those parameters that are not enabled for a given configuration) and not be forbidden by the constraints that define forbidden configurations (Section 5.1.5), if any.

Figure 4 gives an example file that corresponds to the ACOTSP scenario.

```
## Initial candidate configuration for irace algorithm localsearch alpha beta rho ants nnls dlb q0 rasrank elitistants as 0 1.0 1.0 0.95 10 NA NA 0 NA NA
```

Figure 4: Initial configuration file (default.txt) for tuning ACOTSP.

We advise to use this feature when a default configuration of the target algorithm exists or when different sets of good parameter values are known. This will allow **irace** to start the search from those parameter values and attempt to improve their performance.

5.6 Repairing configurations

In some problems, the parameter values require complex constraints that cannot be implemented by constraints defined in the parameter space (Section 5.1.5). The scenario option

repairConfiguration can be set to a user-defined R function that takes a single configuration generated by irace and returns a "repaired" configuration, thus allowing the implementation of any rules necessary to satisfy arbitrary constraints on parameter values. The repairConfiguration function is called after generating a configuration and before checking for forbidden configurations. The first argument is a 1-row data.frame with parameter names as the column names and the second argument is the parameters list (Section 5.1.8). An example that makes all real-valued parameters sum up to one would be:

```
repairConfiguration = function(configuration, parameters)
{
  isreal <- names(which(parameters$types[colnames(configuration)] == "r"))
  # This ignores 'digits'
  c_real <- unlist(configuration[isreal])
  c_real <- c_real / sum(c_real)
  configuration[isreal] <- c_real
  return(configuration)
}</pre>
```

The following example forces three specific parameters to be in increasing order:

```
repairConfiguration = function(configuration, parameters)
{
  columns <- c("p1","p2","p3")
  # cat("Before"); print(configuration)
  configuration[columns] <- sort(unlist(configuration[columns], use.names=FALSE))
  # cat("After"); print(configuration)
  return(configuration)
}</pre>
```

The above code can be specified directly in the scenarioFile, by default scenario.txt.

6 Parallelization

A single run of **irace** can be done much faster by executing the calls to **targetRunner** (the runs of the target algorithm) in parallel. There are four ways to parallelize a single run of **irace**:

- 1. Parallel processes: The option parallel executes multiple calls to targetRunner in parallel within a single computer, by means of the parallel R package. For example, adding --parallel N to the command line of irace will launch in parallel up to N calls of the target algorithm. When using this option within a computing cluster, irace will be submitted as a job in some way that tells the cluster to "reserve" N CPUs (or tasks depending on the cluster) within a single cluster node (a single machine).
- 2. MPI: By enabling the option mpi, calls to targetRunner will be executed in parallel by using the message passing interface (MPI) protocol (requires the Rmpi R package). In this case, the option parallel controls the number of slave nodes used by irace. For example, adding --mpi 1 --parallel N to the command-line will create N slaves + 1 master, and execute up to N calls of targetRunner in parallel.

The user is responsible for setting up the required MPI environment. MPI is commonly available in computing clusters and requires launching **irace** in some particular way. An

example script for using MPI mode in a SGE cluster is given at \$IRACE_HOME/bin/parallel-irace-mpi.

By default, **irace** dynamically balances the load among nodes, however, this may significantly increase communication overhead in some parallel environments and disabling **loadBalancing** may be faster.

3. Batch queue mode: Some computing clusters work by submitting jobs to a batch queue and waiting for the jobs to finish. With the option batchmode (--batchmode [sge|pbs| torque|slurm]), irace will launch in parallel as many calls of targetRunner as possible and use a cluster-specific method to wait for jobs to finish. In this mode, parallel controls how many jobs are queued and should be set to the queue limit of your cluster. If your cluster type is not supported or not working as expected, please submit a pull request (https://github.com/MLopez-Ibanez/irace/pulls) adding support to your cluster type. See the examples in \$IRACE_HOME/examples/batchmode-cluster/.



In batchmode, **irace** runs in the submission node of the cluster, hence, **irace** is not submitted to the cluster as a job (that is, neither **qsub** nor **squeue** should be used to invoke **irace** itself). The user must call the appropriate job submission command (e.g., **qsub** or **squeue**) from **targetRunner** with the appropriate settings for their cluster, that is, **targetRunner** submits one job to the cluster and prints a single string: The job ID that allows **irace** to determine the status of the running job. Moreover, the use of a separate **targetEvaluator** script is required to collect the results of **targetRunner** and return them to **irace**.

4. targetRunnerParallel: This option allows users to fully control the parallelization of the execution of targetRunner. Its value must be an R function that will be invoked by irace as follows:

```
targetRunnerParallel(experiments, exec_target_runner, scenario, target_runner)
```

where scenario is the list describing the configuration scenario (Section 5); experiments is a list that describes the configurations and instances to be executed (see Section 5.2 for a description); target_runner is the function that calls the target algorithm and it is the same as targetRunner, if the latter is a function, or it is a call to target_runner_default, if targetRunner is the path to an executable; and exec_target_runner is an internal function within irace that takes care of executing target_runner, check its output and, possibly, retry in case of error (see targetRunnerRetries). The targetRunnerParallel function should call the given target_runner function for each element in the experiments list, possibly using exec_target_runner as a wrapper. A trivial example would be:

However, the user is free to set up the calls in any way, perhaps implementing their own replacement for target_runner and/or exec_target_runner. The user may load and call other R packages, such as batchtools (https://mllg.github.io/batchtools/).

The only requirement is that the targetRunnerParallel function must return a list of the same length as experiments, where each element is the output expected from the corresponding call to targetRunner (see Section 5.2).

The following is an example of the output of a call to targetRunnerParallel with 2 experiments, in which the execution time is not reported:

```
print(output)
## [[1]]
## [[1]]$cost
   [1] 42220233
##
##
   [[1]]$time
##
  numeric(0)
##
##
## [[2]]
## [[2]]$cost
## [1] 34472321
##
## [[2]]$time
## numeric(0)
```

The best option will depend on the resources available to you. Option 1 is usually the fastest and simplest to setup. Running on a node (machine) with 128 CPUs will be faster than running on 8 nodes with 16 CPUs because the communication between nodes required by MPI can be very slow depending on the cluster. Option 2 may be faster if irace generates more configurations per iteration than the number of CPUs of a single node. However, depending on the configuration of your cluster, requesting many CPUs may require waiting in the queue a long time. Option 3 may be the slowest since irace has to check the queue frequently. However, irace will start running experiments as soon as 1 CPU is available, thus option 3 may actually finish earlier than the other options if there is always some CPUs available in the cluster but the queue for requesting many CPUs at once is very long.

As a rule-of-thumb, if you only have access to a single machine, then you only need option 1. If you have access to a computing cluster with multiple machines, then use option 1 with the maximum number of CPUs that a single node has in your computing cluster. If that number is 64 or more, it should be enough unless a single run of irace evaluates thousands of configurations. Otherwise, investigate option 2. If option 2 does not work, then investigate option 3.

7 Testing (Validation) of configurations

Once the tuning process is finished, **irace** returns a set of configurations corresponding to the elite configurations at the end of the run, ordered from best to worst. In order to evaluate the generality of these configurations without looking at their performance on the training set, **irace** offers the possibility of evaluating these configurations on a test instance set, typically different from the training set used during the tuning phase. These evaluations will use the same settings for parallel execution, **targetRunner** and **targetEvaluator**.

The test instances can be specified by the options testInstancesDir and/or testInstancesFile, or by setting directly the variable scenario\$testInstances. These options behave similarly to their counterparts for the training instances (Section 5.4). In particular, each test instance is assigned a different seed in the same way as done for the training instances. In principle, irace evaluates each configuration on each testing instance just once, because evaluating one run on n instances is always better than evaluating n' runs on n/n' instances [2]. However, if the number of instances is limited, one can always duplicate instances as needed in the testInstancesFile, and irace will assign a different random seed to each instance. An example of the output produced by irace when testing is shown in Fig. 5.

The options testNbElites and testIterationElites control which configurations are evaluated during the testing phase. In particular, setting testIterationElites = 1 will test not only the final set of elite configurations (those returned at the end of the training phase), but also the set of elites at the end of each race (iteration). The option testNbElites limits the maximum number of configurations considered within each set. Some examples:

- testIterationElites = 0; testNbElites = 1 means that only the best configuration found during the run of irace, the final best, will be used in the testing phase.
- testIterationElites = 1; testNbElites = 1 will test, in addition to the final best, the best configuration found at each iteration.
- testIterationElites = 1; testNbElites = 2 will test the two best configurations found at each iteration, in addition to the final best and second-best configurations.

The testing can be also (re-)executed at a later time by using the following R command (but you may need to override testNbElites and testIterationElites):

```
testing_fromlog(logFile = "./irace.Rdata", testNbElites = 1)
```

The above line will load the scenario setup from logFile to perform the testing. The testing results will be stored in the R object iraceResults\$testing, which is saved in the file specified by scenario\$logFile. The structure of the object is described in Section 9.2. For examples on how to analyse the results see Section 9.3.

Another alternative is to test a specific set of configurations using the command-line option --only-test as follows:

```
irace --only-test configurations.txt
```

where configurations.txt has the same format as the set of initial configurations (Section 5.5).

8 Recovering irace runs

Problems like power cuts, hardware malfunction or the need to use computational power for other tasks may occur during the execution of **irace**, terminating a run before completion. At the end of each iteration, **irace** saves an R data file (logFile, by default "./irace.Rdata") that not only contains information about the tuning progress (Section 9.2), but also internal information that allows recovering an incomplete execution.

To recover an incomplete **irace** run, set the option **recoveryFile** to the log file previously produced, and **irace** will continue the execution from the last saved iteration. The state of the random generator is saved and loaded, therefore, as long as the execution is continued in the same machine, the obtained results will be exactly the same as executing **irace** in one step (external

factors, such as CPU load and disk caches, may affect the target algorithm and that may affect the results). You can specify the **recoveryFile** from the command-line or from the scenario file, and execute **irace** as described in Section 4. For example, from the command-line use:

irace --recovery-file "./irace-backup.Rdata"



When recovering a previous run, **irace** will try to save data on the file specified by the <code>logFile</code> option. Thus, you must specify different files for <code>logFile</code> and <code>recoveryFile</code>. Before recovering, we strongly advise to rename the saved R data file as in the example above, which uses <code>"irace-backup.Rdata"</code>.



Do not change anything in the log file or the scenario file before recovering, as it may have unexpected effects on the recovered run of **irace**. In case of doubt, please contact us first (Section 13). In particular, it is not possible to continue a run of **irace** by recovering with a larger budget. Results will **not** be the same as running **irace** from the start with the largest budget. An alternative is to use the final configurations from one run as the initial configurations of a new run.



If your scenario uses targetEvaluator (Section 5.3) and targetEvaluator requires files created by targetRunner, then recovery will fail if those files are not present in the execDir directory. This can happen, for example, if you recover from a different directory than the one from which irace was initially executed, or when execDir is set to a temporary directory for every irace run. Thus, you need to copy the contents of the previous execDir into the new one.

9 Output and results

During its execution, **irace** prints information about the progress of the tuning in the standard output. Additionally, after each iteration, an R data file is saved (logFile option) containing the state of **irace**.

9.1 Text output

Figure 6 shows the output, up to the end of the first iteration, of a run of elitist **irace** applied to the **ACOTSP** scenario with 1000 evaluations as budget.

First, **irace** gives the user a warning informing that it has found a file with the default scenario filename and it will use it. Then, general information about the selected **irace** options is printed:

- **nbIterations** indicates the minimum number of iterations **irace** has calculated for the scenario. Depending on the development of the tuning the final iterations that are executed can be more.
- minNbSurvival indicates the minimum number of alive configurations that are required to continue a race. When less configurations are alive the race is stopped and a new iteration begins
- nbParameters is the number of parameters of the scenario.
- seed is the number that was used to initialize the random number generator in irace.
- confidence level is the confidence level of the statistical test.
- budget is the total number of evaluations available for the tuning.

```
# Testing of elite configurations: 5
# Testing iteration configurations: TRUE
# 2023-10-01 13:35:17 BST: Testing configurations (in no particular order): 2 29 3 20 50 34 47 86 74 111 106 92 123 134 130 119
    algorithm localsearch alpha
                                    beta
                                            rho ants nnls
                                                               {\tt q0} dlb rasrank elitistants
          acs
                        3 1.1275 3.3469 0.6471
                                                  36
                                                        43 0.9053
                                                                    0
                                                                           NΑ
29
          ras
                        3 4.5152 5.6811 0.7818
                                                   11
                                                        43
                                                               NA
                                                                            13
                                                                                        NA
                        3 3.7246 5.5153 0.5998
                                                        29
                                                                            NA
                                                               NA
                                                                                        91
          eas
20
          acs
                        2 1.4734 0.1808 0.4304
50
                         3 2.2804 4.5294 0.5508
                                                        32
                                                               NA
                                                                            12
                                                                                        NA
34
          acs
                        3 2.2044 2.4923 0.7243
                                                        29 0.4628
                                                                            ΝA
                                                                                        NA
                                                   12
47
          acs
                        2 1.7046 6.3908 0.3256
                                                   5
                                                        36 0.2288
                                                                    0
                                                                            NΑ
                                                                                        NΑ
86
                        3 3.9808 3.4401 0.2191
                                                  20
                                                        25
                                                               NA
          ras
                                                                    1
                                                                            15
                                                                                        NA
74
                        3 1.1135 0.6356 0.3765
         mmas
                                                  11
                                                        33
                                                               NA
                                                                            NA
                                                                                        NA
111
                        2 1.2881 6.4311 0.5859
                                                  10
                                                        23 0.2126
                                                                            NΑ
          acs
          ras
                        3 3.2756 5.5035 0.9277
                                                        32
                                                               NA
                                                                            10
                                                                                        NA
92
                        2 1.6234 9.2153 0.1101
                                                   8
                                                        40 0.3412
                                                                    0
                                                                            NA
                                                                                        NA
          acs
123
          acs
                        2 1.0584 5.8121 0.5587
                                                   10
                                                        35 0.2575
                                                                    0
                                                                           NA
                                                                                        NΑ
                        2 1.6144 7.8972 0.1999
134
          acs
                                                   8
                                                        33 0.1415
                                                                            NA
                                                                                        NA
130
                         2 1.5899 6.9391 0.5529
                                                        26 0.3796
                                                   8
                                                                            NA
                                                                                        NA
          acs
119
                         2 1.4432 6.4746 0.4582
                                                    5
                                                        28 0.1931
                                                                            NA
                                                                                        NA
          acs
# 2023-10-01 13:48:55 BST: Testing results (column number is configuration ID in no particular order):
         seeds
                              29
                                         3
                                                 20
                                                           50
                                                                             47
                                                                                       86
                                                                                                        111
                                                                                                                  106
                                                                                                                            92
1t
    1385446146 23609115 23432130 23400390 23403445 23383391 23439897 23380458 23455774 23355888 23382496 23417159 23404000 23492199 2342
2t
    1396979195 23327035 23208321 23186931 23288822 23181225 23228238 23265383 23201401 23279356 23188848 23171998 23314132 23244891 23207
     448912041 23111373 23246027 23092265 23130590 23016527 23056027 23070519 23084400 23041364 23118905 23063197
                                                                                                                      23115280
                                                                                                                               23069064 23094
3t
     732530909 23128507 23159085 23119773 23290945 23063257 23095963 23110872 23151621 23053285 23133797
                                                                                                            23139894
                                                                                                                      23148536
                                                                                                                               23101345 23084
4t
     947545849 \ 23340533 \ 23347633 \ 23298513 \ 23274844 \ 23236071 \ 23274590 \ 23246473 \ 23292452 \ 23232446 \ 23242908 \ 23264111
                                                                                                                      23219377
                                                                                                                               23258853 23234
     195435663 23532942 23470894 23496016 23533573 23423201 23538541 23526779 23500842 23497417 23525281 23464461 23510384 23454321 234784
7t
     798649446 23440321 23430267 23331305 23422861 23375048 23454558 23491515 23405251 23509688 23386282 23508539
                                                                                                                      23438775 23432504 23438
8t 1692971486 23376183 23262794 23300201 23286312 23258955 23368034 23301552 23263607 23231022 23254721 23271971 23236607 23227995 23286
9t
    896414478 23375100 23296796 23375905 23293303 23293631 23428815 23292599 23376861 23314826 23312995 23369543 23333975 23355279 23355
10t 1371337352 23222214 23163714 23110039 23126033 23089358 23198436 23080692 23146608 23106011 23092382 23087101 23108507 23096788 23126
# 2023-10-01 13:48:55 BST: Finished testing
```

Figure 5: Sample text output of **irace** when evaluating on test instances.

- time budget is the maximum execution time available for the tuning.
- mu is a value used for calculating the minimum number of iterations.
- deterministic indicates if the target algorithm is assumed to be deterministic.

At each iteration, information about the progress of the execution is printed as follows:

- experimentsUsedSoFar is the number of experiments from the total budget that have been used up to the current iteration.
- timeUsed is the execution time used so far in the experiments. Only available when reported in the targetRunner (activate it with the maxTime option).
- remainingBudget is the number of experiments that have not been used yet.
- timeEstimate estimation of the mean execution time. This is used to calculate the remaining budget when maxTime is used.
- currentBudget is the number of evaluations irace has allocated to the current iteration.
- nbConfigurations is the number of configurations irace will use in the current iteration. In
 the first iteration, this number of configurations include the initial configurations provided; in
 later iterations, it includes the elite configurations from the previous iterations.

After the iteration information, a table shows the progress of the iteration execution. Each row of the table gives information about the execution of an instance in the race. The first column contains a symbol that describes the results of the statistical test:

- |x| No statistical test was performed for this instance. The options firstTest and eachTest control on which instances the statistical test is performed.
- |-| Statistical test performed and configurations have been discarded. The column Alive gives an indication of how many configurations have been discarded.
- |=| Statistical test performed and no configurations have been discarded. This means **irace** needs to evaluate more instances to identify the best configurations.
- !! This indicator exists only for the elitist version of **irace**. It indicates that the statistical test was performed and some elite configurations appear to show bad performance and could be discarded but they are kept because of the elitist rules. See option **elitist** in Section 11 for more information.

Other columns have the following meaning:

Instance: Index of (instance, seed) pair executed. This number corresponds to the row in the data frame returned by get_instanceID_seed_pairs(). See Section 9.2 for more information. This index is different from the instance ID passed to targetRunner.

Bound: Only when capping is enabled. Execution time used as bound for the execution of new candidate configurations.

Alive: Number of configurations that have not been discarded after the statistical test was performed.

Best: ID of the best configuration according to the instances seen so far in this race (i.e., not including previous iterations).

```
# irace: An implementation in R of (Elitist) Iterated Racing
# Version: 4.1.38b59f7
# Copyright (C) 2010-2020
# Manuel Lopez-Ibanez
                           <manuel.lopez-ibanez@manchester.ac.uk>
# Jeremie Dubois-Lacoste
# Leslie Perez Caceres
                           <leslie.perez.caceres@ulb.ac.be>
# This is free software, and you are welcome to redistribute it under certain
 conditions. See the GNU General Public License for details. There is NO
# WARRANTY; not even for MERCHANTABILITY or FITNESS FOR A PARTICULAR PURPOSE.
# irace builds upon previous code from the race package:
      race: Racing methods for the selection of the best Copyright (C) 2003 Mauro Birattari
# installed at: /home/manu/R/x86_64-pc-linux-gnu-library/4.1/irace
# called with: --parallel 2
# 2024-12-13 10:37:30 GMT: Reading parameter file '/home/manu/work/irace/git/devel-examples/vignette-example/parameters.txt'.
# 2024-12-13 10:37:30 GMT: 1 expression(s) specifying forbidden configurations read.
# 2024-12-13 10:37:30 GMT: Read 1 configuration(s) from file '/home/manu/work/irace/git/devel-examples/vignette-example/default.txt'
# 2024-12-13 10:37:30 GMT: Initialization
# Elitist race
# Elitist new instances: 1
# Elitist limit: 2
# nbIterations: 5
# minNbSurvival: 5
# nbParameters: 11
# seed: 687542627
# confidence level: 0.95
# budget: 1000
# mu: 5
# deterministic: FALSE
# 2024-12-13 10:37:30 GMT: Iteration 1 of 5
# experimentsUsedSoFar: 0
# remainingBudget: 1000
# currentBudget: 200
# nbConfigurations: 33
# Markers:
     x No test is performed.
     c Configurations are discarded only due to capping.
     - The test is performed and some configurations are discarded.
     = The test is performed but no configuration is discarded.
     ! The test is performed and configurations could be discarded but elite configurations are preserved.
     . All alive configurations are elite and nothing is discarded.
                                               Mean best | Exp so far | W time | rho | Ken W | Qvar |
                               31<sub>1</sub>
31<sub>1</sub>
                                                                33|00:01:42| NA| NA|
lxl
              1 I
                         331
                                      31| 33745195.00|
                                                                                                    NAI
                                                33244474.001
                                                                     66|00:01:36|+0.96|0.98|0.0093|
lxl
             21
                         33 l
                                                33268783.67|
              3|
                         33|
                                       9|
                                                                      99|00:01:34|+0.98|0.98|0.0067|
|x|
                                                33289312.75
                                                                 132|00:01:37|+0.97|0.98|0.0059|
                                       31 l
|x|
                                                                    165|00:01:38| NA| NA| NA|
1-1
              5|
                                       31|
                                               33252153.00|
                           1|
+-+----
                                   31 mean value: 33252153.00
Best-so-far configuration:
Description of the best-so-far configuration:
.ID. algorithm localsearch alpha beta rho ants nnls q0 dlb rasrank elitistants time .PARENT.
31 31 acs 3 4.2717 0.2871 0.9362 6 17 0.918 1 NA NA 5 NA
# 2024-12-13 10:45:39 GMT: Elite configurations (first number is the configuration ID; listed from best to worst according to the sum of
algorithm localsearch alpha beta rho ants nnls q0 dlb rasrank elitistants time 31 acs 3 4.2717 0.2871 0.9362 6 17 0.918 1 NA NA 5 # 2024-12-13 10:45:39 GMT: Iteration 2 of 5
# experimentsUsedSoFar: 165
```

Figure 6: Sample text output of irace.

remainingBudget: 835
currentBudget: 208

Mean best: Mean cost value of the best configuration across the instances seen so far in this race (not globally). Equivalent to the concept of "iteration-best" in other algorithms.

Exp so far: Number of experiments performed so far.

W time: Wall-clock time spent on this instance.

rho, KenW, and Qvar: Spearman's rank correlation coefficient rho, Kendall's concordance coefficient W, and a variance measure described in [16], respectively, of the configurations across the instances evaluated so far in this iteration. These measures evaluate how consistent is the performance of the configurations across the instances. Values close to 1 for rho and KenW and values close to 0 for Qvar indicate that the scenario is highly homogeneous. For heterogeneous scenarios, we provide advice in Section 10.5.

Finally, **irace** outputs the best configuration found and a list of the elite configurations. The elite configurations are configurations that did not show statistically significant difference during the race; they are ordered according to their mean performance on the executed instances.

9.2 R data file (logFile)

The R data file created by **irace** (by default as **irace.Rdata**, see option **logFile**) contains an object called **iraceResults**. You can load this file in the R console with:

```
logfile <- system.file(package="irace", "exdata", "irace-acotsp.Rdata", mustWork=TRUE)
iraceResults <- read_logfile(logfile)</pre>
```

The iraceResults object is a list, and the elements of a list can be accessed in R by using the \$ or [[]] operators:

```
> iraceResults$irace_version
[1] "4.1.38b59f7"
```

The iraceResults list contains the following elements:

- scenario: The scenario R object containing the **irace** options used for the execution. See Section 11 and the help of the **irace** package; open an R console and type: ?defaultScenario. See Section 11 for more information.
- parameters: The parameters R object containing the description of the target algorithm parameters. See Section 5.1.
- allConfigurations: The target algorithm configurations generated by irace. This object is a data frame, each row is a candidate configuration; the first column (.ID.) indicates the internal identifier of the configuration; the final column (.PARENT.) is the identifier of the configuration from which the current configuration was sampled; and the remaining columns correspond to the parameter values; each column is named as the parameter name specified in the parameter object.

```
> head(iraceResults$allConfigurations)
```

```
.ID. algorithm localsearch % \left( 1\right) =\left( 1\right) \left( 1\right)  algorithm localsearch alpha % \left( 1\right) \left( 1\right) \left( 1\right) 
                                                                   q0
1
    1 as 0 1.0000 1.0000 0.9500 10 NA
                                                                   NA
2
     2
          mmas
                           2 0.3654 6.2246 0.9672
                                                    19
                                                           50
                                                                   NA
3
    3
                           0 2.8654 1.2246 0.4722 86 NA
           ras
                                                                  NA
    4
                           3 1.6154 8.7246 0.2247 41 39 0.7617
4
           acs
                           1 4.1154 3.7246 0.7197 9 16
5
     5
            eas
                           0 2.2404 7.4746 0.8434
                                                     6 NA
            as
                                                                   NA
   dlb rasrank elitistants time .PARENT.
                            5
1 <NA>
        NA NA
                                       NA
2
                               5
   1
            NA
                         NA
                                       NA
3 <NA>
            42
                        NA
                               5
                                       NA
4
            NA
                        NA
                               5
     0
                                       NA
5
            NA
                        602
                               5
                                       NA
     1
6 <NA>
            NA
                         NA
                               5
                                       NA
```

• allElites: A list that contains one element per iteration. Each element contains the internal identifier of the elite candidate configurations of the corresponding iteration (identifiers correspond to allConfigurations\$.ID.).

```
> print(iraceResults$allElites)
[[1]]
[1] 31
[[2]]
[1] 31 54 60 61
[[3]]
[1] 68 88
[[4]]
[1] 111 112 105 117 68
[[5]]
[1] 139 111 134 112 129
[[6]]
[1] 111 158 139 134 161
[[7]]
[1] 158 111 139 161 134
[[8]]
[1] 158 111 139
```

The configurations are ordered by mean performance, that is, the ID of the best configuration corresponds to the first ID. To obtain the values of the parameters of all elite configurations found by **irace** use:

```
> logfile <- system.file(package="irace", "exdata", "irace-acotsp.Rdata", mustWork=TRUE)
> getFinalElites(logfile, n = 0)
   .ID. algorithm localsearch alpha beta
                                         rho ants nnls q0 dlb
111 111
        as 3 4.2370 2.4678 0.8228 7
                                                   25 NA
                                                          1
139
   139
             as
                        3 2.9692 1.2846 0.8017
                                               7
                                                   12 NA
                                                          1
158 158 as
                        3 4.0814 1.8930 0.8547
                                                   15 NA
                                                          1
   rasrank elitistants time .PARENT.
       NA NA 5
111
139
       NA
                  NA
                       5
                             111
158
       NA
                  NA
                       5
                         111
```

• iterationElites: A vector containing the best candidate configuration ID of each iteration. The best configuration found corresponds to the last one of this vector.

```
> print(iraceResults$iterationElites)
[1] 31 31 68 111 139 111 158 158
```

One can obtain the full configuration with:

```
> last <- length(iraceResults$iterationElites)
> id <- iraceResults$iterationElites[last]
> getConfigurationById(iraceResults, ids = id)

.ID. algorithm localsearch alpha beta rho ants nnls q0 dlb
158 158 as 3 4.0814 1.893 0.8547 8 15 NA 1
   rasrank elitistants time .PARENT.
158 NA NA 5 111
```

- rejectedConfigurations: A vector containing the rejected configurations IDs. These correspond to configurations that produced failed executions and were ignored by **irace** during the configuration process. See Section 10.8 to enable the detection of such configurations.
- experiments: A matrix with configurations as columns and instances as rows. Column names correspond to the internal identifier of the configuration (allConfigurations\$.ID.). The results of a particular configuration can be obtained using:

```
> # As an example, we use the best configuration found
> best_config <- getFinalElites(iraceResults, n = 1)
> best_id <- as.character(best_config$.ID.)
> # Obtain the results of the best configuration
> all_exp <- iraceResults$experiments[, best_id]
> # all_exp is a vector and names(all_exp) is the (instance, seed) index.
> all_exp
1 2 3 4 5 6 7
```

```
33285330 32612070 33145007 33058089 33059013 32775271 32918023
  8 9 10 11 12 13 14
32829166 32721398 32983563 32582244 32866312 32697512 32594875
     15
33045585
> # Obtain the results of the first and best configurations
> all_exp <- iraceResults$experiments[, c("1", best_id)]</pre>
> # all_exp is a matrix: colnames(all_exp) is configurationID and
> # rownames(all_exp) is the (instance, seed) index.
> all_exp
         1
                158
1 42220233 33285330
2 39533155 32612070
3 41303115 33145007
4 40251195 33058089
5 39741584 33059013
        NA 32775271
6
7
        NA 32918023
8
        NA 32829166
9
        NA 32721398
10
       NA 32983563
11
       NA 32582244
12
       NA 32866312
        NA 32697512
13
        NA 32594875
14
        NA 33045585
```

When a configuration was not executed on an instance, its value is NA. A configuration may not be executed on an instance because: (1) it was not created yet when the instance was used, or (2) it was discarded by the statistical test and not executed on subsequent instances, or (3) the race terminated before this instance was considered.

Row names correspond to the row index of the (instance, seed) pairs in the data frame returned by get_instanceID_seed_pairs(). The instanceID and seed used for a particular experiment can be obtained with:

```
> # As an example, we get instanceID, seeds and instances of the experiments
> # of the best configuration.
> # We could get the indexes of the instances on which at least one
> # configuration was executed:
> pair_index <- which(apply(!is.na(all_exp), 1L, any))
> # or the instances on which all configurations were executed:
> pair_index <- which(apply(!is.na(all_exp), 1L, all))
> # but in this example we get the indexes of the instances executed for
> # the best configuration.
> pair_index <- which(!is.na(all_exp[, best_id]))
> instanceID <- get_instanceID_seed_pairs(iraceResults)[["instanceID"]][pair_index]</pre>
```

```
> # or get the seeds
> > get_instanceID_seed_pairs(iraceResults)[["seed"]][pair_index]
 [1] 1498426593 1324006684 156117387 2123556176 975149182 657774990
 [7] 1688886839 1722597766 545710096 685987118 654417054 1203404683
[13] 1011189918 2070570017 1394746157
> # or obtain the actual instances.
> iraceResults$scenario$instances[instanceID]
 [1] "./instances/2000-918.tsp" "./instances/2000-919.tsp"
 [3] "./instances/2000-519.tsp" "./instances/2000-813.tsp"
 [5] "./instances/2000-811.tsp" "./instances/2000-512.tsp"
 [7] "./instances/2000-715.tsp" "./instances/2000-819.tsp"
 [9] "./instances/2000-712.tsp" "./instances/2000-816.tsp"
[11] "./instances/2000-814.tsp" "./instances/2000-620.tsp"
[13] "./instances/2000-812.tsp" "./instances/2000-717.tsp"
[15] "./instances/2000-611.tsp"
> # If the instances are of atomic type (integers, floating-point numbers or
> # character strings), the above is similar to:
> get_instanceID_seed_pairs(iraceResults, index = pair_index, instances=TRUE)
    instanceID
                   seed
                                          instance
        <int>
                   <int>
                                           <char>
           48 1498426593 ./instances/2000-918.tsp
 1:
 2:
           49 1324006684 ./instances/2000-919.tsp
            9 156117387 ./instances/2000-519.tsp
 3:
           33 2123556176 ./instances/2000-813.tsp
 4:
 5:
           31 975149182 ./instances/2000-811.tsp
 6:
           2 657774990 ./instances/2000-512.tsp
           25 1688886839 ./instances/2000-715.tsp
 7:
           39 1722597766 ./instances/2000-819.tsp
 8:
           22 545710096 ./instances/2000-712.tsp
 9:
10:
           36 685987118 ./instances/2000-816.tsp
11:
           34 654417054 ./instances/2000-814.tsp
           20 1203404683 ./instances/2000-620.tsp
12:
13:
           32 1011189918 ./instances/2000-812.tsp
           27 2070570017 ./instances/2000-717.tsp
14:
           11 1394746157 ./instances/2000-611.tsp
15:
```

- experimentLog: A matrix with columns iteration, instance, configuration. This matrix contains the log of all the experiments that **irace** performs during its execution. The **instance** column refers to the index of the data frame returned by <code>get_instanceID_seed_pairs()</code>. When <code>capping</code> is enabled a column bound is added to log the execution bound applied for each execution.
- softRestart: A logical vector that indicates if a soft restart was performed on each iteration.

If FALSE, then no soft restart was performed. See option softRestart in Section 11.

• state: A list that contains the state of **irace**, the recovery (Section 8) is done using the information contained in this object. The probabilistic model of the last elite configurations can be found here by doing:

```
> # As an example, we get the model probabilities for the
> # localsearch parameter.
> iraceResults$state$model["localsearch"]
$localsearch
$localsearch$`111`
\hbox{\tt [1]} \ \ 0.0003406192 \ \ 0.0003406192 \ \ 0.0003406192 \ \ 0.9989781425
$localsearch$`158`
[1] 0.0003406192 0.0003406192 0.0003406192 0.9989781425
$localsearch$`139`
[1] 0.0003406192 0.0003406192 0.0003406192 0.9989781425
$localsearch$`134`
[1] 0.0003406192 0.0003406192 0.0003406192 0.9989781425
$localsearch$`161`
\hbox{\tt [1]} \ \ 0.0003406192 \ \ 0.0003406192 \ \ 0.0003406192 \ \ 0.9989781425
> # The order of the probabilities corresponds to:
> iraceResults$scenario$parameters$domains$localsearch
[1] "0" "1" "2" "3"
```

The example shows a list that has one element per elite configuration (ID as element name). In this case, localsearch is a categorical parameter and it has a probability for each of its values

- testing: A list that contains the testing results. The list contains the following elements:
 - experiments: Matrix of experiments in the same format as the iraceResults\$experiments matrix. The column names indicate the candidate configuration identifier and the row names contain the name of the instances.

```
6t 32702162 32793184 32756083 32834483 32659635 32651668 32642610
7t 32922611 33138447 32951098 33081263 32882186 32874484 32990287
   32984812 33085477 32982870 33161704 32788508 32943490 32969290
9t 33015321 33103983 33055551 33030519 33029194 32869976 32935021
10t 32864785 32837325 32773621 32763205 32661004 32698094 32718217
11t 32930422 33008982 33125000 33131453 32983025 32810847 32831111
12t 32569533 32768817 32633349 32676143 32604951 32709707 32608061
13t 32903507 32972925 32771768 32790014 32797119 32602123 32666146
14t 32744258 32879311 32699284 32968475 32696940 32658516 32617302
15t 32974679 32869668 32877726 32913599 32764659 32805111 32667822
16t 33107224 33182908 33199005 33240310 32891093 32924256 32899590
17t 33277224 33400520 33243455 33255684 33216426 33329446 33089977
18t 32675196 32753829 32900795 32784317 32595740 32480483 32511351
19t 33109070 33285680 33382213 33009699 32958120 32934980 32932045
20t 32847656 32908001 32826505 32986096 32776457 32660094 32798423
21t 32877126 32843378 32784111 32854317 32738922 32650890 32662324
22t 32824084 33053565 32960195 33038995 33003462 32848561 32792518
23t 32907466 32986888 33072024 33130071 32748752 32782759 32776495
24t 32914271 33078853 33087050 33000911 32887467 32939593 32934574
25t 33062235 33169820 33050429 33188645 32997903 32922282 32944746
26t 33135959 33205984 32984978 33335468 33060306 32932645 32968772
27t 32789018 33059831 32948337 32843928 32804898 32737107 32827222
28t 32845151 32990992 32899709 32951277 32888687 32819293 32799428
29t 33177767 33380462 33321733 33354256 33167384 33087614 33065907
30t 32871816 32964433 32907620 33044937 32801858 32712816 32732921
31t 33173505 33249294 33261918 33358409 33113600 33035938 32991265
32t 33012769 33043641 32994081 33082917 32851482 32726913 32866203
33t 32827838 33003061 32952739 33026878 32871525 32806233 32738885
34t 32718520 32929821 32796717 32922851 32687808 32702727 32722840
35t 32508254 32604280 32516915 32633206 32345861 32428564 32445328
36t 32636581 32701503 32836244 32737017 32601928 32425787 32415482
37t 32437613 32429112 32597589 32695213 32404420 32319102 32338248
38t 32787086 32898301 32821845 32852491 32736901 32822367 32761711
39t 32913046 32961695 32880422 33042960 32785673 32863641 32830975
40t 32476705 32597141 32464567 32594641 32440437 32312904 32388987
41t 33176035 33202135 33157144 33116605 33029643 32994425 32984684
42t 32943256 33168583 32971251 33181477 32954689 32904476 32947527
43t 32652948 32709571 32727255 32725077 32602462 32433946 32531746
44t 32678227 32747483 32778717 32800611 32739138 32694322 32662340
45t 32920391 33018412 32801707 33022133 32783479 32894494 32778554
46t 32944916 32903713 32688687 33068868 32699751 32667133 32689299
47t 32806466 32847248 32678606 32830471 32660231 32547971 32526892
48t 32692542 32761656 32673407 32883235 32597271 32612328 32657258
49t 33314971 33338690 33284821 33320998 33200930 33138800 33105733
50t 32521471 32702639 32571527 32758411 32366402 32458511 32482313
         112
                  105
                          117
                                   139
                                             134
                                                      129
                                                               158
1t 32812825 32852835 32858142 32762360 32826345 32896266 32957183
2t 32635160 32596290 32635693 32592476 32669625 32697114 32558589
```

```
3t 32973913 33094435 33162917 33040437 32946790 33045481 33116092
4t 32810992 32814579 32749728 32783404 32853703 32760008 32827014
   32763790 32840376 32815517 32790703 32788088 32797173 32738927
6t 32585589 32575335 32738752 32622965 32662170 32633831 32639067
7t 32956852 32942740 32952580 32893221 32911073 32912097 32908259
8t 32866728 32922207 32882975 32910243 32878678 32925232 32867154
9t 32970984 32855102 32954984 32765541 32950233 32858399 32982332
10t 32747306 32725925 32743524 32738034 32825266 32744458 32762339
11t 32792162 32828111 32944172 32789599 32759072 32787529 32885462
12t 32593099 32629058 32671223 32690303 32678189 32708637 32607496
13t 32698095 32706578 32693169 32708421 32649321 32623121 32632366
14t 32642047 32653598 32579233 32670562 32646941 32659938 32738750
15t 32705154 32657751 32775782 32780815 32750511 32745657 32769118
16t 32937178 32976707 32890337 32921434 32857227 32895127 32912446
17t 33110514 33067216 33231572 33089952 33187349 33149924 33169403
18t 32545798 32436559 32536924 32499006 32581330 32560317 32547537
19t 32923313 32970902 32900601 32978045 32834440 33043983 33053633
20t 32809488 32780290 32763176 32665602 32753904 32702251 32721427
21t 32608352 32755867 32831914 32703490 32638743 32776809 32666262
22t 32865379 32785949 32770555 32829871 32733854 32796165 32755568
23t 32869906 32903022 32745611 32799771 32826269 32697122 32883020
24t 32878098 32920182 32877710 32960389 32911122 32888047 32756717
25t 32833386 32937501 32993331 32949636 32917043 32917422 32987542
26t 32956665 32971869 33008345 32961477 33008094 32908847 32998154
27t 32774100 32823992 32791829 32666269 32834003 32735529 32791368
28t 32733054 32866537 32749758 32775014 32789543 32692054 32784141
29t 33048620 33115199 33100249 33033428 33061058 33111920 33058280
30t 32767750 32833861 32819325 32783978 32742135 32932055 32817475
31t 33107769 32975772 33031915 33140173 33085307 33090775 33094795
32t 32929719 32890566 32973178 32833600 32861913 32845034 32867537
33t 32788779 32818262 32792279 32842413 32740064 32909001 32810278
34t 32716181 32597783 32758750 32742701 32674049 32725914 32616957
35t 32448888 32518396 32459694 32413708 32468088 32428012 32394057
36t 32528426 32706191 32485822 32482233 32647110 32605722 32570110
37t 32342703 32380350 32509182 32409668 32425922 32431490 32394560
38t 32760174 32813645 32828856 32676388 32744923 32695437 32797188
39t 32793734 32831432 32871225 32706111 32904208 32826240 32688943
40t 32337892 32277444 32434609 32376848 32409901 32353244 32349198
41t 32991260 33022116 33036360 32938902 32997596 33040972 32989913
42t 32948645 32880607 32972665 32909501 32893674 32917596 32827182
43t 32520879 32397047 32558554 32504074 32544774 32572361 32503464
44t 32568847 32656759 32727653 32673231 32722016 32669989 32577051
45t 32781661 32787098 32761522 32757448 32803960 32862086 32695095
46t 32651585 32673584 32732068 32646626 32802466 32768785 32696634
47t 32507016 32670077 32447932 32634702 32533044 32572454 32546117
48t 32655797 32557379 32591872 32679341 32569800 32560181 32510410
49t 33222799 33156224 33195519 33135899 33112337 33133496 33167056
50t 32453346 32509096 32526018 32446472 32564194 32530798 32504809
```

```
161
1t 32865797
2t 32562163
3t 33061224
4t 32817593
5t 32722723
6t 32634530
7t 32888950
8t 32979247
9t 32920931
10t 32753868
11t 32898487
12t 32601220
13t 32622834
14t 32557739
15t 32792818
16t 33003789
17t 33126105
18t 32591690
19t 32989275
20t 32762089
21t 32639275
22t 32820485
23t 32765440
24t 32870650
25t 32917546
26t 33031215
27t 32753863
28t 32673150
29t 33087292
30t 32699391
31t 33025861
32t 32850908
33t 32823548
34t 32736054
35t 32353275
36t 32461190
37t 32312874
38t 32836579
39t 32793368
40t 32388057
41t 33063300
42t 33011150
43t 32530118
44t 32707662
45t 32811660
46t 32696273
47t 32583293
```

```
48t 32545626
49t 33183391
50t 32573186
```

 seeds: The seeds used for the experiments, each seed corresponds to each instance in the rows of the test experiments matrix.

```
> # Get the seeds used for testing
> iraceResults$testing$seeds
                2t.
                         3t
                                   4t.
                                            5t
                                                      6t
       1t.
970167052
          367988162 311957681 1953515952 1442559780 1672370688
      7t
                8t
                         9t
                                  10t
                                           11t
                                                     12t
1259178808 320112194 920203612 1581935708 2050856270
                                                124128353
           14t
      13t
                    15t
                                 16t
                                           17t
                                                     18t
1475363490 1986478844 635764558 2018927617 1736421458 1828952358
      19t
               20t
                   21t
                                 22t
                                            23t
                                                     24t
1530093410 1928089170 680468367 471709667 514864949 936759198
      25t 26t 27t 28t 29t
1717288402 1943879183 275713830 1968203523 364400052 1098513466
      31t
               32t 33t
                                  34t
                                           35t
438333542 1434441680 1852341620 889630843 1302847768 2021245493
               38t 39t
      37t
                                 40t 41t
 186733722 1238461641 383944006 926235110 1369839541 1835306082
               44t 45t
                                 46t
                                           47t
                                                     48t
      43t
907256236 1911388112 699029447 2062883112 1982203086 159797540
      49t
               50t
823700790 1379681089
```

In the example, instance 1000-1.tsp is executed with seed 970167052.

9.3 Analysis of results

The final configurations returned by **irace** are the elites of the final race. They are reported in decreasing order of performance, that is, the best configuration is reported first.

If testing is performed, you can further analyze the resulting best configurations by performing statistical tests in R:

```
54
   3.9e-06 -
60
   1.00000 0.00486 -
   4.4e-05 1.00000 0.00506 -
68 0.00024 8.2e-08 2.1e-06 9.2e-08 -
88 3.2e-06 8.2e-08 1.2e-06 1.3e-07 0.66123 -
111 3.5e-06 8.2e-08 1.5e-07 8.2e-08 0.78710 1.00000 -
112 7.7e-07 8.2e-08 8.7e-08 8.2e-08 0.47657 1.00000 1.00000 -
105 1.3e-05 8.7e-08 9.8e-08 8.2e-08 1.00000 1.00000 1.00000 1.00000
117 8.1e-05 1.3e-07 2.7e-06 8.7e-08 1.00000 0.55378 0.29052 1.00000
139 1.4e-06 8.2e-08 1.6e-07 8.7e-08 0.32947 1.00000 1.00000 1.00000
134 2.1e-05 8.2e-08 1.7e-06 1.1e-07 1.00000 1.00000 1.00000 1.00000
129 1.8e-05 8.7e-08 1.7e-06 1.1e-07 1.00000 1.00000 1.00000 1.00000
158 3.1e-07 8.2e-08 2.0e-07 9.2e-08 0.58770 1.00000 1.00000 1.00000
161 3.2e-06 8.2e-08 4.9e-07 8.2e-08 1.00000 1.00000 1.00000 1.00000
    105
           117
                   139
                           134
                                   129
                                           158
54
60
61
68
88 -
111 -
112 -
105 -
117 1.00000 -
139 1.00000 0.37313 -
134 1.00000 1.00000 1.00000 -
129 1.00000 1.00000 1.00000 -
158 1.00000 1.00000 1.00000 1.00000 -
161 1.00000 1.00000 1.00000 1.00000 1.00000
P value adjustment method: bonferroni
```

The Kendall concordance coefficient (W) and the Spearman's rho can be applied over data that has the characteristics of the data obtained in the testing, that is a full matrix where all configurations are executed in all instances. W can show if the configurations tested have an homogeneous performance on the used instances set. If evidence of an heterogeneous scenario found we recommend to make some adjustments in the **irace** options as described in Section 10.5.

```
> irace:::concordance(iraceResults$testing$experiments)

$kendall.w
[1] 0.49732

$spearman.rho
[1] 0.4870612
```

It is also possible, as shown in Fig. 7, to plot the performance on the test set of the best-so-far configuration over the number of experiments as follows:

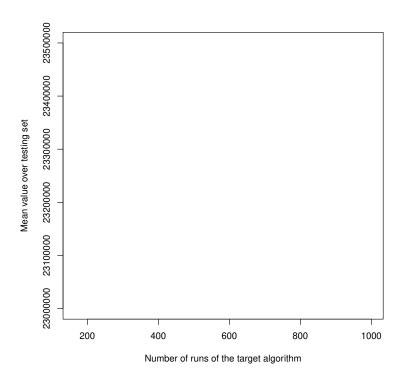


Figure 7: Testing set performance of the best-so-far configuration over number of experiments. Label of each point is the configuration ID.

```
# Get summary data from the logfile.
irs <- irace_summarise(iraceResults)</pre>
# Get number of iterations
iters <- irs$n_iterations</pre>
# Get number of experiments (runs of target-runner) up to each iteration
fes <- cumsum(table(iraceResults$state$experiment_log[["iteration"]]))</pre>
# Get the mean value of all experiments executed up to each iteration
# for the best configuration of that iteration.
elites <- as.character(iraceResults$iterationElites)</pre>
values <- colMeans(iraceResults$testing$experiments[, elites])</pre>
stderr <- function(x) sqrt(var(x)/length(x))</pre>
err <- apply(iraceResults$testing$experiments[, elites], 2L, stderr)
plot(fes, values, type = "s",
     xlab = "Number of runs of the target algorithm",
     ylab = "Mean value over testing set", ylim=c(23000000,23500000))
points(fes, values, pch=19)
arrows(fes, values - err, fes, values + err, length=0.05, angle=90, code=3)
text(fes, values, elites, pos = 1)
```

The **irace** package also provides an implementation of the ablation method [6]. See Section 10.9.

Finally, more advanced visualizations of the behavior of **irace** are provided by the ACVIZ software package [4], which is available at https://github.com/souzamarcelo/acviz. See an example in Fig. 8.

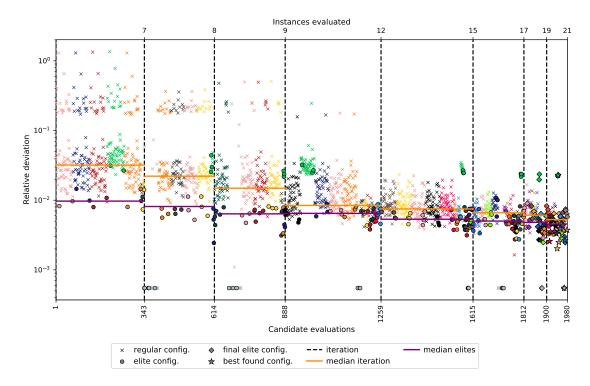


Figure 8: Visualization produced by ACVIZ [4].

10 Advanced topics

10.1 Tuning budget

Before setting the budget for a run of **irace**, please consider the number of parameters that need to be tuned, available processing power and available time. The optimal budget depends on the difficulty of the tuning scenario, the size of the parameter space and the heterogeneity of the instances. Typical values range from 1 000 to 100 000 runs of the target algorithm, although smaller and larger values are also possible. Currently, **irace** does not detect whether the given budget allows generating all possible configurations. In such a case, the use of *iterated* racing is unnecessary: One can simply perform a single race of all configurations (see FAQ in Section 12.11).

Irace provides two options for setting the total tuning budget (maxExperiments and maxTime). The option maxExperiments limits the number of executions of targetRunner performed by irace. The option maxTime limits the total time of the targetRunner executions. When this latter option is used, targetRunner must return the evaluation cost together with the execution time ("cost time").



When the goal is to minimize the computation time of an algorithm, and you wish to use maxTime as the tuning budget, targetRunner must return the time also as the evaluation cost, that is, return the time twice as "time time".



When using targetEvaluator and using maxTime as tuning budget, targetRunner just returns the time ("time") and targetEvaluator returns the cost.

When using maxTime, irace estimates the execution time of each targetRunner execution before the configuration. The amount of budget used for the estimation is set with the option budgetEstimation (default is 2%). The obtained estimation is adjusted after each iteration using the obtained results and it is used to estimate the number of experiments that can be executed. Internally, irace uses the number of remaining experiments to adjust the number of configurations tested in each race.

10.2 Multi-objective tuning

Currently, **irace** only optimizes one cost value at a time, which can be solution cost, computation time or any other objective that is returned to **irace** by the **targetRunner**. If the target algorithm is multi-objective, it will typically return not a single cost value, but a set of objective vectors (typically, a Pareto front). For tuning such a target algorithm with **irace**, there are two alternatives. If the algorithm returns a single vector of objective values, they can be aggregated into one single number by using, for example, a weighted sum. Otherwise, if the target algorithm returns a set of objective vectors, a unary quality metric (e.g., the hypervolume) may be used to evaluate the quality of the set.³

The use of aggregation or quality metrics often requires normalizing the different objectives. If normalization bounds are known a priori for each instance, normalized values can be computed by targetRunner. Otherwise, the bounds may be dynamically computed while running irace, by using targetEvaluator. In this case, targetRunner will save the output of the algorithm, then the first call to targetEvaluator will examine the output produced by all calls to targetRunner for the same instance, update the normalization bounds and return the normalized output. Subsequent calls to targetEvaluator for the same instance will simply return the normalized output. A similar approach can be used to dynamically compute the reference points or sets often required by unary quality metrics.

For more information about defining a targetEvaluator, see Section 5.3. Examples of tuning a multi-objective target algorithm using the hypervolume can be found in the examples at \$IRACE_HOME/examples/hypervolume and \$IRACE_HOME/examples/moaco.

10.3 Tuning for minimizing computation time

When using **irace** for tuning algorithms that only report computation time to reach a target, targetRunner should return the execution time of a configuration instead of solution cost. When using maxTime as the budget, this means that targetRunner must return twice the execution time since the first value is the minimization objective and the second value is used to track the budget consumed.

Starting from version 3.0, **irace** includes an elitist racing procedure that implements an **adaptive capping mechanism** [15]. Adaptive capping [8] is a configuration technique that avoids the execution of long runs of the target algorithm, focusing the configuration budget in

³An implementation is publicly available at http://lopez-ibanez.eu/hypervolume [7]

the evaluation of the best configurations found. This is done by bounding the execution time of each configuration based on the best performing candidate configurations.

To use adaptive capping, the capping option must be enabled and the elitist irace option must be selected. When evaluating candidate configurations on an instance, irace calculates an execution bound based on the execution times of the elite configurations. The boundType option defines how the performance of the elite configurations is defined to obtain the execution bound. The default value of boundType calculates the performance (p_i^s) of each elite configuration (s) as the mean execution time of the instances already executed in the race and the currently executed instance (i). The cappingType option specifies the measure used to obtain the elite configurations bound. By default, the execution bound is calculated as the median of the execution times of the elite configurations:

$$b_i = \mathrm{Median}_{\theta_s \in \Theta^{\mathrm{elite}}} \{ p_i^s \} \tag{1}$$

The execution bound for new configurations (j) is calculated by multiplying the elite configurations bound by the number of instances (i) in the execution list and subtracting the mean execution time of the instances executed by the candidate:

$$k_i^{'j} = b_i \cdot i + b^{\min} - p_{i-1}^j \cdot (i-1)$$
 (2)

A small constant b^{\min} is added to account for time measurements errors. These settings are also used to apply a dominance elimination criterion together with the statistical test elimination. The domination criterion is defined as:

$$b_i + b^{\min} < p_i^j \tag{3}$$

When elite configurations dominate new configurations, these are eliminated from the race.



The default statistical test when capping is enabled is t-test. This test is more appropriate to configure algorithms for optimizing runtime (see Section 10.6).

The execution bound is constantly adjusted by **irace** based on the best configurations times, nevertheless, a maximum execution time (b^{\max}) is never exceeded. This maximum execution time must be defined in the configuration scenario when **capping** is enabled. To specify the maximum execution bound for the target runner executions use the **boundMax** option. The final execution bound (k_i^j) is calculated by:

$$k_{i}^{j} = \begin{cases} b^{\max} & \text{if } k_{i}^{'j} > b^{\max}, \\ \min\{b_{i}, b^{\max}\} & \text{if } k_{i}^{'j} \leq 0, \\ k_{i}^{'j} & \text{otherwise;} \end{cases}$$
(4)

Additionally, the **boundDigits** option defines the precision of the time bound provided by **irace**, the default setting is 0.

Timed out executions occur when the maximum execution bound (boundMax) is reached and the algorithm has not achieved successful termination or a defined quality goal. In this case, it is a common practice to apply a penalty known as PARX, in which timeouts are penalized by multiplying boundMax by a constant X. The constant X may be set using the boundPar option. Bounded executions are executions that do not achieve successful termination or a defined quality goal in the execution bound (k_i^j) set by irace, which is smaller than boundMax. The boundAsTimeout option replaces the evaluation of bounded executions by the boundMax value. More details about the implementation of adaptive capping can be found in Pérez Cáceres et al. [15].



Note that bounded executions are not timed out executions and thus, they will not be penalized by PARX.



Penalized evaluations of timed out and bounded executions are only used for the elimination tests and the comparison between the quality of configurations. To calculate execution bounds and computation budget consumed, **irace** uses only unpenalized execution times. The unpenalized execution time must be provided by the target runner or target evaluator as described in Section 5.2 and Section 5.3.



More advanced capping methods that are applicable to minimizing solution cost are available when combining irace with the cappt package described by De Souza et al. [5].

10.4 Hyper-parameter optimization of machine learning methods

The **irace** package can also be used for model selection and hyper-parameter optimization of machine learning (ML) methods. We will next explain a possible setup for one given dataset and using 10-fold cross-validation (CV). Generalizing to multiple datasets and different resampling strategies, e.g. leave-one-out, is straightforward.

First, split the dataset into training, to be used by **irace**, and testing, to be used for evaluating the performance of the configuration returned by **irace**. A typical split could be 70% and 30%, respectively.

The training set is used by **irace** to perform 10-fold CV, that is, the data is split into 10 folds. A single run of the **targetRunner** will use 9 folds for training and the remaining fold for validation. Splitting the data into folds can be done at each call of **targetRunner** or before running **irace**, however, it is important that the split is always the same for every call of the **targetRunner**, i.e., the content of the folds does not change, only which folds are used for training and validation will change.

The setup of **irace** should be as follows:

- trainInstancesFile="train-instances.txt", where this file contains one number per line from 1 to 10. This number will tell the targetRunner which fold should be used for validation.
- trainInstancesDir="", because the folds are the "instances" and you do not have actual instance files. If you want to pass the name of the dataset to the targetRunner, you can specify it either at each line of "train-instances.txt", directly in the targetRunner, or as a fixed parameter in the parameterFile.
- deterministic=1 unless it really makes sense to train more than once the same ML model
 on the same data. If it makes sense, then your targetRunner should use the seed passed by
 irace to seed the ML model before training.
- sampleInstances=0 because the folds should already be generated by randomly sampling the
 dataset.
- testType="t-test because the performance metrics in ML are typically the mean of the CV results, which assumes that the performance are close to normally distributed.
- firstTest=2 because irace should discard configurations very aggressively looking for maximum generality.

Finally, your targetRunner needs to be able to do the following:

- Receive from **irace** the hyper-parameter settings, the dataset name and a fold number (the "instance"). Let us use fold 3 as an example.
- Train the ML model on the whole training set minus fold 3, then validate (score) the model on fold 3 and return the score to **irace** (negated if the score must be maximized, because **irace** assumes minimization). Since each fold is different, each instance should give a different result. Each row in the table printed by **irace** should print something different; otherwise, something is wrong in your setup.

The above is actually 10 times faster than doing 10-fold CV for each call to targetRunner, thus, you should assign to irace 10 times the budget than what would be assigned to other methods that do a complete 10-fold CV at each step.

10.5 Heterogeneous scenarios

We classify a scenario as homogeneous when the target algorithm has a consistent performance regarding the instances; roughly speaking, good configurations tend to perform well and bad configurations tend to perform poorly on all instances of the problem. By contrast, in heterogeneous scenarios, the target algorithm has an inconsistent performance on different instances, that is, some configurations perform well for a subset of the instances, while they perform poorly for a different subset.

When facing a heterogeneous scenario, the first question should be whether the objective of tuning is to find configurations that perform reasonably well over all instances, even if that configuration is not the best ones in any particular instance (a generalist). If this is not the goal, then it would be better to partition instances into more similar subsets and execute **irace** separately on each subset. This will lead to a portfolio of algorithm configurations, one for each subset, and algorithm selection techniques can be used to select the best configuration from the portfolio when facing a new instance.

To make sure **irace** is not misled by results on few instances, it may be useful to increase the number of instances executed before doing a statistical test using the option **firstTest**, e.g., --first-test 10 (default value is 5), in order to see more instances before discarding configurations. The option **elitistNewInstances** in elitist **irace** (option **elitist**) can be used to increase the number of new instances executed in each iteration, e.g., --elitist-new-instances 5 (default value is 1).

If finding an overall good configuration for all the instances is the objective, then we recommend that instances are randomly sampled (option sampleInstances), unless one can provide the instances in a particular order that does not bias the tuning towards any subset.

If instances are easily categorized in different classes, then we recommend to create "blocks" of instances in trainInstancesFile, where each block should contain one instance from each class. Then set the option blockSize to the number of classes within each block, so that irace will always see a complete block of instances before eliminating configurations. The value of blockSize will multiply the effective values of firstTest and eachTest. Randomly sampling instances (sampleInstances=1) will randomly sample the blocks but not break the blocks.

While executing **irace**, the homogeneity of the scenario can be observed by examining the values of Spearman's rank correlation coefficient and Kendall's concordance coefficient in the text output of **irace**. See Section 9.1 for more information.

10.6 Choosing the statistical test

The statistical test used in **irace** identifies statistically bad performing configurations that can be discarded from the race in order to save budget. Different statistical tests use different criteria to

compare the cost of the configurations, which has an effect on the tuning results.

Irace provides two types of statistical tests (option **testType**). Each test has different characteristics that are beneficial for different goals:

- Friedman test (F-test): This test uses the ranking of the configurations to analyze the differences between their performance. This makes the test suitable for scenarios where the scale of the performance metric is not as important to assess configurations as their relative ranking. This test is also indicated when the distribution of the mean performances deviates greatly from a normal distribution. For example, the ranges of the performance metric on different instances may be completely difference and comparing the performance of different configurations using the mean over multiple instances may be deceiving. We recommend to use the F-test (default when capping is not enabled) when tuning for solution cost and whenever the best performing algorithm should be among the best in as many instances as possible.
- Student's t-test (t-test): This test uses the mean performance of the configurations to analyze the differences between the configurations.⁴ This makes the test suitable for scenarios where the differences between values obtained for different instances are relevant to assess good configurations. We recommend using t-test, in particular, when the target algorithm is minimizing computation time and, in general, whenever the best configurations should obtain the best average solution cost.

The confidence level of the tests may be adjusted by using the option **confidence**. Increasing the value of **confidence** leads to a more strict statistical test. Keep in mind that a stricter test will require more budget to identify which configurations perform worse. A less strict test discards configurations faster by requiring less evidence against them and, therefore, it is more likely to discard good configurations.

10.7 Complex parameter space constraints

Some parameters may have complex dependencies. Ideally, parameters should be defined in the way that is more likely to help the search performed by **irace**. For example, when tuning a branch and bound algorithm, one may have the following parameters:

- branching (b) that takes values in {0,1,2,3}, where 0 indicates no branching will be used and the rest are different types of branching.
- stabilization (s) that takes values in $\{0,1,2,3,4,5,6,7,8,9,10\}$, of which for b=0 only $\{0,1,2,3,4,5\}$ are relevant.

In this case, it is not possible to describe the parameter space by defining only two parameters for **irace**. An extra parameter must be introduced as follows:

```
# name label type range condition
b "-b" c (0,1,2,3)
s1 "-s" c (0,1,2,3,4,5) | b == "0"
s2 "-s" c (0,1,2,3,4,5,6,7,8,9,10) | b != "0"
```

Parameters whose values depend on the value of other parameters may also require using extra parameters or changing the parameters and processing them in **targetRunner**. For example, given the following parameters:

⁴The t-test does not require that the performance values follow a normal distribution, only that the distribution of sample means does. In practice, the t-test is robust despite large deviations from the assumptions.

- Population size (p) takes the integer values [1, 100].
- Selection size (s) takes the same values but no more than the population size, that is [1,p].

In this case, it is possible to describe the parameters p and s using surrogate parameters for **irace** that represent a ratio of the original interval as follows:

```
# name label type range
p "-p" i (1,100)
s_f "-s" r (0.0,1.0)
```

and targetRunner must calculate the actual value of s as min(max(round($s_f \cdot p, 1$)), 100). For example, if the parameter p has value 50 and the surrogate parameter s_f has value 0.3, then s will have value 15.

The processing within targetRunner can also split and join parameters. For example, assume the following parameters:

```
# name label type range
m "-m" i (1,250)
e "-e" r (0.0,2.0)
```

These parameters could be used to define a value $m \cdot 10^{e}$ for another parameter (--strength) not known by **irace**. Then, **targetRunner** takes care of parsing -m and -e, computing the strength value and passing the parameter --strength together with its value to the target algorithm.

More complex parameter space constraints may be implemented by means of the **repairConfiguration** function (Section 5.6).

10.8 Unreliable target algorithms and immediate rejection

There are some situations in which the target algorithm may fail to execute correctly. By default, **irace** stops as soon as a call to **targetRunner** or **targetEvaluator** fails, which helps to detect bugs in the target algorithm. Sometimes the failure cannot be fixed because it is due to system problems, network issues, memory limits, bugs for which no fix is available, or fixing them is impossible because there is no access to the source code.

In those cases, if the failure is caused by random errors or transient system problems, one may wish to ignore the error and try again the same call in the hope that it succeeds. The option targetRunnerRetries indicates the number of times a targetRunner execution is repeated if it fails. Use this option only if you know additional repetitions could be successful.

If the target algorithm consistently fails for a particular set of configurations, these configurations may be declared as forbidden (Section 5.1.5) so that **irace** avoids them. On the other hand, if the configurations that cause the problem are unknown, the **targetRunner** should return **Inf** so that **irace** immediately rejects the failing configuration. This immediate rejection should be used with care according to the goals of the tuning. For example, a configuration that crashes on a particular instance, e.g., by running out of memory, might still be considered acceptable if it gives very good results on other instances. The configurations which were rejected during the execution of **irace** are saved in the Rdata output file (see Section 9.2).



If the configuration budget is specified in total execution time (maxTime option), immediate rejected executions must provide the cost and time (which must be Inf 0). Nevertheless, rejected configurations will be excluded from the execution time estimation and the execution bound calculation.

10.9 Ablation Analysis

The ablation method [6] takes two configurations (source and target) and generates a sequence of configurations that differ between each other just in one parameter, where parameter values in source are replaced by values from target. The sequence can be seen as a "path" from the source to the target configuration. This can be used to find new better "intermediate" configurations or to analyse the impact of the parameters in the performance.

To perform ablation, you can use the ablation() R function or the ablation command-line executable (see more details below). You may specify the IDs of the source and target configurations. By default, the source is taken as the first configuration evaluated by **irace** and the target as the best overall configuration found. Use the function plotAblation to visualize the ablation results (Fig. 9).

```
ablog <- ablation("irace.Rdata", src = 1, target = 60)
plotAblation(ablog)</pre>
```

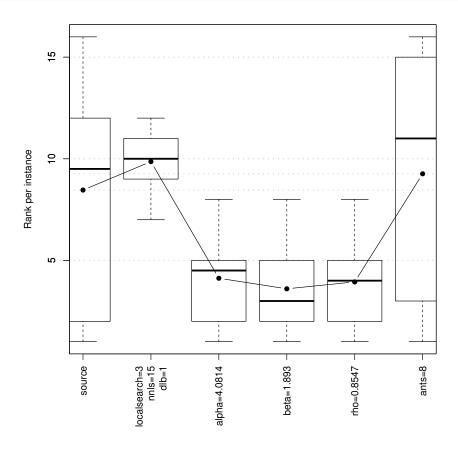


Figure 9: Example of plot generated by plotAblation().

The function returns a list containing the following elements:

 ${\tt configurations}\colon A$ data frame of configurations tested during ablation.

instances: The instances used for the ablation.

scenario: Scenario options provided by the user.

trajectory: Best configuration IDs at each step of the ablation.

best: Best overall configuration found.

We also provide a command-line executable (ablation.exe in Windows) that allows you to perform ablation without launching R. It is installed in the same location as the **irace** command-line executable and has the following options:

```
# ablation: An implementation in R of Ablation Analysis
# Version: 4.1.ef8598f
# Copyright (C) 2020--2022
# Manuel Lopez-Ibanez
                          <manuel.lopez-ibanez@manchester.ac.uk>
# Leslie Perez Caceres
                          <leslie.perez.caceres@ulb.ac.be>
# This is free software, and you are welcome to redistribute it under certain
# conditions. See the GNU General Public License for details. There is NO
# WARRANTY; not even for MERCHANTABILITY or FITNESS FOR A PARTICULAR PURPOSE.
# installed at: /tmp/RtmpVy9D51/Rinst161225707563e/irace
# called with: --help
-1,--log-file
                         Path to the (.Rdata) file created by irace from which
                         the "iraceResults" object will be loaded.
                         Source configuration ID or the path to a file
-S,--src
                         containing the configuration. Default: 1.
-T,--target
                         Target configuration ID (by default the best
                         configuration found by irace) or the path to a file
                         containing the configuration.
-P,--params
                         Specific parameter names to be used for the ablation
                          (separated with commas). By default use all
-t,--type
                         Type of ablation to perform: "full" will execute each
                         configuration on all "--n-instances" to determine the
                         best-performing one; "racing" will apply racing to
                         find the best configurations. Default: full.
-n,--nrep
                         Number of replications per instance used in "full"
                         ablation. Default: 1.
   --seed
                         Integer value to use as seed for the random number
                         generation. Default: 1234567.
-o,--output-file
                         Log file to save the ablation log. If "", the results
                         are not saved to a file. Default: log-ablation.Rdata.
   --instances-file
                         Instances file used for ablation: "train", "test" or a
                         filename containing the list of instances. Default:
-p,--plot
                         Output filename (.pdf) for the plot. If not given, no
                         plot is created.
                         Type of plot. Supported values are "mean", "boxplot",
-0,--plot-type
                         "rank" or "rank, boxplot". Default: mean.
                         Old path found in the log-file (.Rdata) given as input
   --old-path
```

new-path	to be replaced bynew-path. New path to replace the path found in the log-file
now patin	(.Rdata) given as input.
-e,exec-dir	Directory where the target runner will be run.
-s,scenario	Scenario file to override the scenario given in the
	log-file (.Rdata)
parallel	Number of calls to targetRunner to execute in
	parallel. Values 0 or 1 mean no parallelization.

10.10 Postselection race

After the configuration process is finished it is possible perform a postselection race by specifying the **irace** option **postselection** with value larger than 0. This option will perform a post-selection race of the set of best configurations of each iteration. The budget assigned for this race is obtained using the **postselection** option which defines a percentage of the **irace** configuration budget. This budget is not considered in the total configuration budget that is, these evaluations are extra computation.

The execution of the postselection race adds an element (psrace_log) to the iraceResults list saved in the irace log file. The postselection log consists of a list with the following elements:

configurations: Configurations used in the postselection race.

instances: Instances used in the in the postselection race.

maxExperiments: Configuration budget assigned for the postselection race.

experiments: Matrix of experiments in the same format as the iraceResults\$experiments matrix. The column names indicate the candidate configuration identifier and the row names contain the name of the instances.

elites: Elite configurations obtained in the postselection race.

Optionally, it is possible to perform a postselection race with all elite configurations of the iterations or selecting a set of configurations from iraceResults\$allConfigurations.

```
# Execute all elite configurations in the iterations
psRace("irace.Rdata", max_experiments = 0.5, elites=TRUE)
# Execute a set of configurations IDs providing budget
psRace("irace.Rdata", conf_ids = c(34, 87, 102, 172, 293), max_experiments = 500)
```

10.11 Parameter importance analysis using PyImp

The **PyImp**⁵ tool developed by the AutoML group⁶ supports various parameter importance analysis methods using surrogate models. Given a performance dataset of an algorithm configuration scenario, a Random Forest is built to predict performance of all algorithm configurations. Parameter importance analyses are then applied on the prediction model. The model serves as a surrogate for the original target algorithm, so that the algorithm does not need to be

 $^{^{5}}$ https://github.com/automl/ParameterImportance

⁶https://www.automl.org/

executed during the analyses. Three analysis methods are supported, namely fANOVA [10] (functional analysis of variance), forward selection [9], and ablation analysis with surrogates [1]. Note that the **irace** package directly supports ablation (without surrogate models) analysis with and without racing (Section 10.9). Although ablation analysis without surrogates may be more time-consuming, results of the surrogate version may be less accurate than the non-surrogate one.

The .Rdata dataset generated by **irace** can be used as input for **PyImp**. The package <code>irace2pyimp7</code> is able to convert an <code>irace.Rdata</code> file into the input format required by **Py-Imp**. The conversion can be accessed either through the R console (function <code>irace2pyimp</code>), or via command line executable <code>irace2pyimp</code> (or <code>irace2pyimp.exe</code> in Windows) provided by the package. You can find the location of the executable by running this command in R: <code>system.file(file.path("bin", "irace2pyimp"), package="irace2pyimp", mustWork=TRUE)</code> or <code>system.file(file.path("bin", "irace2pyimp.exe"), package="irace2pyimp", mustWork=TRUE)</code> in Windows.

To see the usage of the executable, please run: irace2pyimp --help. For more information on the R function irace2pyimp, type in the R console: ?irace2pyimp.

Given as input an irace.Rdata file, the script will generate the following output files:

- params.pcs: a text file containing the parameter space definition.
- runhistory.json: a JSON file containing the list of algorithm configurations evaluated during the tuning and the performance data obtained.
- traj_aclib2.json: a JSON file containing the best configurations after each iteration of irace. The last configuration will be used as the target configuration in ablation analysis.
- scenario.txt: a text file containing the definition of the tuning scenario.
- instances.txt: a text file containing the list of instances.
- features.csv: a .csv file containing instance features. If no instance features are provided, the index of each instance will be used as a feature.

PyImp can then be called using the files listed above as input. Several examples on how to use the script and call **PyImp** can be found at system.file("/examples/",package="irace2pyimp").

11 List of command-line and scenario options

Most **irace** options can be specified in the command line using a flag or in the **irace** scenario file using the option name (or setting their value in the **scenario** list passed to the various R functions exported by the package). This section describes the various **irace** options that can be specified by the user in this way.



Relative filesystem paths (e.g., ../scenario/) given in the command-line are relative to the current working directory (the directory at which **irace** is invoked). However, paths given in the scenario file are relative to the directory containing the scenario file. See also Table 1.

⁷https://github.com/ndangtt/irace2pyimp

11.1 General options

--help flag: -h or --help default:

Show the list of command-line options of **irace**.

--version flag: -v or --version default:

Show the version of **irace**.

--check flag: -c or --check default:

Check that the scenario and parameter definitions are correct and test the execution of the target algorithm. See Section 4.

--init flag: -i or --init default:

Initialize the working directory with the template config files. This copies the files in \$IRACE_HOME/templates to the working directory without overwriting the files with the same names as those of the template files.

scenarioFile flag: -s or --scenario default: ./scenario.txt

File that contains the scenario setup and other irace options. All options listed in this section can be included in this file. See **\$IRACE_HOME/templates/** for an example. Relative file-system paths specified in the scenario file are relative to the scenario file itself.

execDir flag: --exec-dir default: ./

Directory where the target runner will be run. The default execution directory is the current directory.



The execution directory must exist before executing **irace**, it will not be created automatically.

logFile flag: -1 or --log-file default: ./irace.Rdata

File to save tuning results as an R dataset. The provided path must be either an absolute path or relative to <code>execDir</code>. See Section 9.2 for details on the format of the R dataset.

 ${\tt debugLevel} \qquad \textit{flag:} \; {\tt --debug-level} \qquad \textit{default:} \; {\tt 0}$

Level of information to display in the text output of **irace**. A value of 0 silences all debug messages. Higher values provide more verbose debug messages. Details about the text output of **irace** are given in Section 9.1.

seed flag: --seed default:

Seed to initiallize the random number generator. The seed must be a positive integer. If the seed is "" or NULL, a random seed will be generated.

repairConfiguration default:

User-defined R function that takes a configuration generated by **irace** and repairs it. See Section 5.6 for details.

 $postselection \quad \textit{flag: } \texttt{--postselection} \quad \textit{default: } 1$

Perform a postselection race after the execution of **irace** to consume all remaining budget. Value 0 disables the postselection race. See Section 10.10.

 $\verb"aclib" \textit{flag: $-$-aclib} \quad \textit{default: 0}$

Enable/disable AClib mode. This option enables compatibility with GenericWrapper4AC (https://github.com/automl/GenericWrapper4AC/) as targetRunner script.

11.2 Elitist irace

elitist flag: -e or --elitist default: 1 Enable/disable elitist **irace**.

In the **elitist** version of **irace** [12], elite configurations are not discarded from the race until non-elite configurations have been executed on the same instances as the elite configurations.

Each race begins by evaluating all configurations on a number of new instances. This number is defined by the option <code>elitistNewInstances</code>. After the new instances have been evaluated, configurations are evaluated on instances seen in the previous race. Elite configurations already have results for most of these previous instances and, therefore, do not need to be re-evaluated. Finally, after configurations have been evaluated on all these instances, the race continues by evaluating additional new instances.

The statistical tests can be performed at any moment during the race according to the setting of the options firstTest and eachTest. The elitist rule forbids discarding elite configurations, even if the show poor performance, until the last of the previous instances is seen in the race.

The **non-elitist** version of **irace** can discard elite configurations at any point of the race, instances are not re-used from one race to the next, and new instances are sampled for each race.

elitistNewInstances flag: --elitist-new-instances default: 1

Number of new instances added to each race before evaluating instances from previous races (only for elitist **irace**).



If deterministic is TRUE then the number of elitistNewInstances will be reduced or set to 0 once all instances have been evaluated.

elitistLimit flag: --elitist-limit default: 2

Maximum number of statistical tests performed without successful elimination after all instances from the previous race have been evaluated. If the limit is reached, the current race is stopped. Only valid for elitist **irace**. Use 0 to disable the limit.

11.3 Internal irace options

sampleInstances flag: --sample-instances default: 1

Enable/disable the sampling of the training instances. If the option sampleInstances is disabled, the instances are used in the order provided in the trainInstancesFile or in the order they are read from the trainInstancesDir whentrainInstancesFile is not provided. For more information about training instances see Section 5.4.

softRestart flag: --soft-restart default: 1

Enable/disable the soft-restart strategy that avoids premature convergence of the probabilistic model. When a sampled configuration is *similar* to its parent configuration, the probabilistic model of these configurations is soft restarted. The soft-restart mechanism is explained in the **irace** paper [12]. The similarity of categorical and ordinal parameters is given by the hamming distance, and the option **softRestartThreshold** defines the similarity of numerical parameters.

nbIterations flag: --iterations default: 0

Maximum number of iterations to be executed. Each iteration involves the generation of new configurations and the use of racing to select the best configurations. By default (with 0), **irace** calculates a *minimum* number of iterations as $N^{\text{iter}} = \lfloor 2 + \log_2 N^{\text{param}} \rfloor$, where N^{param} is the number of non-fixed parameters to be tuned. Setting this parameter may make **irace** stop sooner than it should without using all the available budget. We recommend to use the default value.

nbExperimentsPerIteration flag: --experiments-per-iteration default: 0

Number of runs of the target algorithm per iteration. By default (when equal to 0), this value changes for each iteration and depends on the iteration index and the remaining budget. Further details are provided in the **irace** paper [12]. We recommend to use the default value.

minNbSurvival flag: --min-survival default: 0

Minimum number of configurations needed to continue the execution of each race (iteration). If the number of configurations alive in the race is not larger than this value, the current iteration will stop and a new iteration will start, even if there is budget left to continue the current race. By default (when equal to 0), the value is calculated automatically as $|2 + \log_2 N^{\text{param}}|$, where N^{param} is the number of non-fixed parameters to be tuned.

${\tt nbConfigurations} \quad {\it flag: --num-configurations} \quad {\it default: 0}$

The number of configurations that will be raced at each iteration. By default (when equal to 0), this value changes for each iteration and depends on nbExperimentsPerIteration, the iteration index and mu. The precise details are given in the irace paper [12]. We recommend to use the default value.

mu flag: --mu default: 5

Parameter used to define the number of configurations to be sampled and evaluated at each iteration. The number of configurations will be calculated such that there is enough budget in each race to evaluate all configurations on at least $\mu + \min(5, j)$ training instances, where j is the index of the current iteration. The value of μ will be adjusted to never be lower than the value of firstTest. We recommend to use the default value and, if needed, adjust firstTestand eachTest, instead.

11.4 Target algorithm parameters

parameterFile flag: -p or --parameter-file default: ./parameters.txt File that contains the description of the parameters of the target algorithm. See Section 5.1.

11.5 Target algorithm execution

targetRunner flag: --target-runner default: ./target-runner

Executable or R function that evaluates a configuration of the target algorithm on a particular instance. See Section 5.2 for details.

${\tt targetRunnerLauncher} \quad \textit{flag:} \; {\tt --target-runner-launcher} \quad \textit{default:} \\$

Executable that will be used to launch the target runner, when targetRunner cannot be executed directly (e.g., a Python script in Windows).

 $\label{targetCmdline} \begin{array}{ll} \textit{targetCmdline} & \textit{default:} \{\texttt{configurationID}\} \; \{\texttt{instanceID}\} \; \{\texttt{seed}\} \\ & \{\texttt{instance}\} \; \{\texttt{bound}\} \; \{\texttt{targetRunnerArgs}\} \end{array}$

Command-line arguments provided to targetRunner (or targetRunnerLauncher if defined). The substrings {configurationID}, {instanceID}, {seed}, {instance}, and {bound} will be replaced by their corresponding values. The substring {targetRunnerArgs} will be replaced by the concatenation of the switch and value of all active parameters of the particular configuration being evaluated. The substring {targetRunner}, if present, will be replaced by the value of targetRunner (useful when using targetRunnerLauncher). Example:

```
targetRunner="./real_target_runner.py"
targetRunnerLauncher="python"
targetCmdLine="-m {targetRunner} {configurationID} {instanceID}\
--seed {seed} -i {instance} --cutoff {bound} {targetRunnerArgs}"
```

targetRunnerRetries flag: --target-runner-retries default: 0

Number of times to retry a call to targetRunner if the call failed.

 ${\tt targetRunnerTimeout} \hspace{0.5cm} \textit{flag: $\tt --target-runner-timeout} \hspace{0.5cm} \textit{default: } \tt 0$

Timeout in seconds of any targetRunner call (only applies to target-runner executables not to R functions), ignored if 0.

 ${\tt targetRunnerData} \quad \textit{default:} \quad$

Optional data passed to targetRunner. This is ignored by the default targetRunner function, but it may be used by custom targetRunner functions to pass persistent data around.

targetRunnerParallel default:

Optional R function to provide custom parallelization of targetRunner. See Section 6 for more information.

 ${\tt targetEvaluator} \quad \textit{flag:} \; {\tt --target-evaluator} \quad \textit{default:} \\$

Optional script or R function that returns a numerical value for an experiment after all configurations have been executed on a given instance using targetRunner. See Section 5.3 for details.

 ${\tt deterministic} \qquad \textit{flag:} \; {\tt --deterministic} \qquad \textit{default:} \; {\tt 0}$

Enable/disable deterministic target algorithm mode. If the target algorithm is deterministic, configurations will be evaluated only once per instance. See Section 5.4 for more information.



If the number of instances provided is less than the value specified for the option <code>firstTest</code>, no statistical test will be performed.

parallel flag: --parallel default: 0

Number of calls of the targetRunner to execute in parallel. Values 0 or 1 mean no parallelization. For more information on parallelization, see Section 6.

loadBalancing flag: --load-balancing default: 1

Enable/disable load-balancing when executing experiments in parallel. Load-balancing makes better use of computing resources, but increases communication overhead. If this overhead is large, disabling load-balancing may be faster. See Section 6.

mpi flag: --mpi default: 0

Enable/disable use of **Rmpi** to execute the **targetRunner** in parallel using MPI protocol. When **mpi** is enabled, the option **parallel** is the number of slave nodes. See Section 6.

batchmode flag: --batchmode default: 0

Specify how irace waits for jobs to finish when targetRunner submits jobs to a batch cluster: sge, pbs, torque, slurm or htcondor (targetRunner must submit jobs to the cluster using. for example, qsub). See Section 6.

11.6 Initial configurations

configurationsFile flag: --configurations-file default:

File containing a table of initial configurations. If empty or NULL, **irace** will not use initial configurations. See Section 5.5.



The provided configurations must not violate the constraints described in parameterFile and forbiddenFile.

11.7 Training instances

 ${\tt trainInstancesDir} \quad \textit{flag: --train-instances-dir} \quad \textit{default:}$

Directory where training instances are located; either absolute path or relative to current directory. See Section 5.4.

trainInstancesFile flag: --train-instances-file default:

File that contains a list of instances and optionally additional parameters for them. See Section 5.4.



The list of instances in trainInstancesFile is interpreted as file-system paths relative to trainInstancesDir. When using an absolute path or instances that are not files, set trainInstancesDir="".

11.8 Tuning budget

maxExperiments flag: --max-experiments default: 0

The maximum number of runs (invocations of targetRunner) that will be performed. It determines the maximum budget of experiments for the tuning. See Section 10.1.

minExperiments flag: --min-experiments default:

The minimum number of runs (invocations of targetRunner) that will be performed. If this option is set, then maxExperiments is ignored and the actual budget will depend on the number of parameters and minSurvival, but it will not be smaller than this value. See Section 10.1.

maxTime flag: --max-time default: 0

The maximum total time for the runs of targetRunner that will be performed. The mean execution time of each run is estimated in order to calculate the maximum number of experiments (see option budgetEstimation). When maxTime is positive, then targetRunner must return the execution time as its second output. This value and the one returned by targetRunner must use the same units (seconds, minutes, iterations, evaluations, ...). See Section 10.1.

budgetEstimation flag: --budget-estimation default: 0.05

Fraction (smaller than 1) of the budget used to estimate the mean execution time of a configuration. Only used when maxTime > 0. See Section 10.1.

 $\label{eq:min-measurable-time} \begin{tabular}{ll} \it min-measurable-time & \it default: 0.01 \\ \it Minimum time unit that is still (significantly) measureable. \\ \end{tabular}$

11.9 Statistical test

testType flag: --test-type default:

Specifies the statistical test used for elimination:

F-test (Friedman test)

t-test (pairwise t-tests with no correction)

t-test-bonferroni (t-test with Bonferroni's correction for multiple comparisons)

t-test-holm (t-test with Holm's correction for multiple comparisons).

We recommend to not use corrections for multiple comparisons because the test typically becomes too strict and the search stagnates. See Section 10.6 for details about choosing the statistical test most appropriate for your scenario.



The default setting of testType is F-test unless the capping option is enabled in which case, the default setting is t-test.

firstTest flag: --first-test default: 5

Specifies how many instances are evaluated before the first elimination test.



The value of firstTest must be a multiple of eachTest.

eachTest flag: --each-test default: 1

Specifies how many instances are evaluated between elimination tests.

confidence flag: --confidence default: 0.95

Confidence level for the elimination test.

11.10 Adaptive capping

capping flag: --capping default:

Enable the use of adaptive capping. Capping is enabled by default if **elitist** is active, $\mathtt{maxTime} > 0$ and $\mathtt{boundMax} > 0$. When using this option, **irace** provides an execution bound to each target algorithm execution (See Section 5.2). For more details about this option See Section 10.3.

cappingType flag: --capping-type default: median

Specifies the measure used to define the execution bound:

median (the median of the performance of the elite configurations)

mean (the mean of the performance of the elite configurations)

best (the best performance of the elite configurations)

worst (the worst performance of the elite configurations).

boundType flag: --bound-type default: candidate

Specifies how to calculate the performance of elite configurations for the execution bound:

candidate (performance of candidates is aggregated across the instances already executed)

instance (performance of candidates on each instance).

boundMax flag: --bound-max default: 0

Maximum execution bound for targetRunner. It must be specified when capping is enabled.

boundDigits flag: --bound-digits default: 0

Precision used for calculating the execution time. It must be specified when capping is enabled.

boundPar flag: --bound-par default: 1

Penalty used for PARX. This value is used to penalize timed out executions, see Section 10.3.

boundAsTimeout flag: --bound-as-timeout default: 1

Replace the configuration cost of bounded executions with boundMax. See Section 10.3.

11.11 Recovery

recoveryFile flag: --recovery-file default:

Previously saved **irace** log file that should be used to recover the execution of **irace**; either absolute path or relative to the current directory. If empty or NULL, recovery is not performed. For more details about recovery, see Section 8.

11.12 Testing

--only-test flag: --only-test default:

Run the configurations contained in the file provided as argument on the test instances. See Section 7.

testInstancesDir flag: --test-instances-dir default:

Directory where testing instances are located, either absolute or relative to the current directory.

testInstancesFile flag: --test-instances-file default:

File containing a list of test instances and, optionally, additional parameters for them.

testNbElites flag: --test-num-elites default: 1

Number of elite configurations returned by irace that will be tested if test instances are provided. For more information about the testing, see Section 7.

 $testIterationElites \hspace{0.5cm} \textit{flag: } \texttt{--test-iteration-elites} \hspace{0.5cm} \textit{default: } \texttt{0}$

Enable/disable testing the elite configurations found at each iteration.

12 FAQ (Frequently Asked Questions)

12.1 Is irace minimizing or maximizing the output of my algorithm?

By default, **irace** considers that the value returned by **targetRunner** (or by **targetEvaluator**, if used) should be **minimized**. In case of a maximization problem, one can simply multiply the value by -1 before returning it to irace. This is done, for example, when maximizing the hypervolume (see the last lines in **\$IRACE_HOME**/examples/hypervolume/target-evaluator).

12.2 Are experiments with irace reproducible?

Short answer: Yes, under some conditions.

Long answer: According to the terminology described by López-Ibáñez et al. [13], we define repeatability as "exactly repeating the original experiment, generating precisely the same results". Following this definition, a run of **irace** is repeatable under the following conditions:

- Same version of irace.
- Same version of R (different versions of R may change the behavior of functions used by **irace**).
- The behavior of targetRunner is deterministic or exactly reproducible for the same instance, parameter configuration and random seed. Make sure that targetRunner uses the seed provided by irace to initialize all random number generators used. If the result of targetRunner depends on CPU-time, wall-clock time or system load in any way, then targetRunner is not reproducible and neither will be irace.
- Same random seed (seed) given to irace.
- Same scenario options (Section 11). Although some options should not affect reproducibility (e.g., debugLevel), maintaining a list of such options will be a huge effort, thus the safest assumption is that any change may break reproducibility.
- Same parameter space (Section 5.1), including types, domains, conditions and forbidden configurations. The order of the parameters may also affect reproducibility (the name of the parameters should not) because it affects the order in which random numbers are used.
- Same training instances provided and in the same order (Section 5.4). Even if the instances are sampled randomly (sampleInstances), a different initial order will produce a different sample even with the same random seed.
- Same initial configurations (Section 5.5), if any.

12.3 Is it possible to configure a MATLAB algorithm with irace?

Definitely. There are three main ways to achieve this:

1. Edit the targetRunner script to call MATLAB in a non-interactive way. See the MATLAB documentation, or the following links.⁸⁹ You would need to pass the parameter received

⁸http://stackoverflow.com/questions/1518072/suppress-start-message-of-matlab9http://stackoverflow.com/questions/4611195/how-to-call-matlab-from-command-line-and-print-to-

^{*}http://stackoverilow.com/questions/4611195/how-to-call-matlab-from-command-line-and-print-tostdout-before-exiting

by targetRunner to your MATLAB script. 1011 There is a minimal example in \$IRACE_HOME/examples/matlab/.

- 2. Call MATLAB code directly from R using the matlabr package (https://cran.r-project.org/package=matlabr). This is a better option if you are experienced in R. Define targetRunner as an R function instead of a path to a script. The function should call your MATLAB code with appropriate parameters.
- 3. Another possibility is calling MATLAB directly from a different programming language and write targetRunner in that programming language, for example, in Python (see examples in \$IRACE_HOME/examples/target-runner-python/).¹²

12.4 My program works perfectly on its own, but not when running under irace. Is irace broken?

Every time this was reported, it was a difficult-to-reproduce bug, i.e., a Heisenbug, in the program (target algorithm), not in **irace**. To detect such bugs, we recommend that you use, within targetRunner, a memory debugger (e.g., valgrind) to run your program. For example, if your program is executed by targetRunner as:

```
${EXE} ${FIXED_PARAMS} -i ${INSTANCE} ${CONFIG_PARAMS} 1> ${STDOUT} 2> ${STDERR}
```

then replace that line with:

```
valgrind --error-exitcode=1 ${EXE} ${FIXED_PARAMS} -i ${INSTANCE} \
    ${CONFIG_PARAMS} 1> ${STDOUT} 2> ${STDERR}
```

If there are bugs in your program, they will appear in \$STDERR, thus do not delete those files. Memory debuggers will significantly slowdown your code, so use them only as a means to find what is wrong with your target algorithm. Once you have fixed the bugs, you should remove the use of valgrind.

12.5 irace seems to run forever without any progress, is this a bug?

Every time this problem was reported, the issue was in the target algorithm and not in **irace**. Some ideas for debugging this problem:

- Check that the target algorithm is really not running nor paused nor sleeping nor waiting for input-output.
- Use debugLevel=3 to see how irace calls target-runner, run the same command outside irace and verify that it terminates.
- Add some output to your algorithm that reports at the very end the runtime and exit code. Verify that this output is printed when **irace** calls your algorithm.

 $^{^{10}} https://www.mathworks.com/matlabcentral/answers/97204-how-can-i-pass-input-parameters-when-running-matlab-in-batch-mode-in-windows$

 $^{^{11}} https://stackoverflow.com/questions/3335505/how-can-i-pass-command-line-arguments-to-a-standalone-matlab-executable-running$

 $^{^{12}} https://www.mathworks.com/help/matlab/matlab_external/call-matlab-functions-from-python.html https://www.mathworks.com/help/matlab/matlab_external/call-user-script-and-function-from-python.html$

- In target-runner, print something to a log file *after* calling your target algorithm. Verify that this output appears in the log file when **irace** is running.
- Set a maximum timeout when calling your target algorithm from target-runner (see FAQ 12.6).

12.6 My program may be buggy and run into an infinite loop. Is it possible to set a maximum timeout?

We are not aware of any way to achieve this using R. However, in GNU/Linux, it is easy to implement by using the timeout command ¹³ in targetRunner when invoking your program.

12.7 When using the mpi option, irace is aborted with an error message indicating that a function is not defined. How to fix this?

Rmpi does not work the same way when called from within a package and when called from a script or interactively. When irace creates the slave nodes, the slaves will load a copy of irace automatically. If the slave nodes are on different machines, they must have irace installed. If irace is not installed system-wide, R needs to be able to find irace on the slave nodes. This is usually done by setting R_LIBS, .libPaths() or by loading irace using library() or require() with the argument "lib.loc". The settings on the master are not applied to the slave nodes automatically, thus the slave nodes may need their own settings. After spawning the slaves, it is too late to modify those settings, thus modifying the shell variable R_LIBS seems the only valid way to tell the slaves where to find irace.

If the path is set correctly and the problem persists, please check these instructions:

- 1. Test that **irace** and **Rmpi** work. Run **irace** on a single machine (submit node), without calling qsub, mpirun or a similar wrapper around **irace** or R.
- 2. Test loading **irace** on the slave nodes. However, jobs submitted by qsub/mpirun may load R packages using a different mechanism from the way it happens if you log directly into the node (e.g., with ssh). Thus, you need to write a little R program such as:

```
library(Rmpi)
mpi.spawn.Rslaves(nslaves = 10)
paths <- mpi.applyLB(1:10, function(x) {
    library(irace); return(path.package("irace")) })
print(paths)</pre>
```

Submit this program to the cluster like you would submit **irace** (using **qsub**, **mpirun** or whatever program is used to submit jobs to the cluster).

3. In the script bin/parallel-irace-mpi, the function irace_main() creates an MPI job for our cluster. You may need to speak with the admin of your cluster and ask them how to best submit a job for MPI. There may be some particular settings that you need. **Rmpi** normally creates log files; but **irace** suppresses those files unless debugLevel > 0.

Please contact us (Section 13) if you have further problems.

¹³http://man7.org/linux/man-pages/man1/timeout.1.html

12.8 Error: 4 arguments passed to .Internal(nchar) which requires 3

This is a bug in R 3.2.0 on Windows. The solution is to update your version of R.

12.9 Warning: In read.table(filename, header = TRUE, colClasses = "character", : incomplete final line found by ...

This is a warning given by R when the last line of an input file does not finish with the newline character. The warning is harmless and can be ignored. If you want to suppress it, just open the file and press the ENTER key at the end of the last line of the file to end the final line with a newline.

12.10 How are relative filesystem paths interpreted by irace?

The answer depends on where the path appears. Relative paths may appear as the argument of command-line options, as the value of options given in the scenario file, or within various scripts, functions or instance files. Table 1 summarizes how paths are translated from relative to absolute.

Table 1: Translation of relative to absolute filesystem paths.

	ů i
Relative path appears as	is relative to
a string within trainInstancesFile	trainInstancesDir
a string within testInstancesFile	testInstancesDir
code within targetRunner or targetEvaluator	execDir
the value of logFile orlog-file	execDir
the value of other options in the scenario file	the directory containing the scenario file
the value of other command-line options	invocation (working) directory of irace

12.11 My parameter space is small enough that irace could generate all possible configurations; however, irace generates repeated configurations and/or does not generate some of them. Is this a bug?

Typically, **irace** is applied to parameter spaces that are much larger than what can be explored within the budget given. Thus, **irace** does not try to detect whether all possible configurations can be evaluated for the given budget and it does not waste computation time to check for repeated configurations. Thus, if the parameter space is actually very small, the initial random sampling performed by **irace** may generate repeated configurations and/or never generate some configurations, which is not ideal. If you still want to use (non-iterated) racing, the recommended approach is to provide all configurations explicitly to **irace** (Section 5.5) and execute a single race (nbIterations=1) with exactly the number of configurations provided (e.g., nbConfigurations=240). A future version of **irace** may automatically detect this case and switch to non-iterated racing without having to set additional options. Future versions may also implement computationally cheap checks for repeated configurations.¹⁴

 $^{^{14}\}mathrm{If}$ you are interested in implementing this, please contact us!

12.12 On Windows and using target-runner.py (a Python file), I get the error "target-runner.py is not executable"

The issue is that .py files are not executable on their own and you need python.exe to read the .py file and execute it. Linux knows how to do this if the first line of the file is "#!/usr/bin/python", however, Windows doesn't know how to do it. In Windows you have 2 options:

• Create a target-runner.bat file that contains a line similar to (see templates/windows/target-runner.bat):

• Or convert target-runner.py into an .exe file, for example, using auto-py-to-exe¹⁵, so that you do not need a .bat file.

12.13 Error in socketConnection("localhost", port = port, server = TRUE, lock = TRUE, : can not open the connection

This error may arise if you activate the parallel option of irace and your targetRunner or targetEvaluator tries to setup a parallel cluster or execute code in parallel in a way that interacts badly with the parallel mechanism in R. In this case, you need to either investigate yourself if there is a way for the two parallel mechanisms to co-exist or, if that is not possible, disable parallelism in irace or in your code. Note that packages or software used by your targetRunner may have a parallel mechanism enabled by default and unknown to you. This is definitely NOT a bug in irace.

12.14 irace does not print the call to the targetRunner with debugLevel=2 when using the parallel

This is a limitation of Windows or Rstudio. Running without parallel should work. Unfortunately, we cannot fix this limitation in **irace**. If you need to understand how **irace** calls **targetRunner** when running in parallel, you can implement a logging mechanism able to handle parallelism directly inside the **targetRunner**.

13 Resources and contact information

More information about the package can be found on the **irace** webpage:

```
https://iridia.ulb.ac.be/supp/IridiaSupp2016-003/index.html
```

For questions and suggestions please contact the development team through the ${\bf irace}$ package Google group:

https://groups.google.com/d/forum/irace-package

or by sending an email to:

irace-package@googlegroups.com

¹⁵https://pypi.org/project/auto-py-to-exe/

14 Acknowledgements

We would like to thank all the people that directly or indirectly have collaborated in the development and improvement of **irace**: Prasanna Balaprakash, Zhi (Eric) Yuan, Franco Mascia, Alberto Franzin, Anthony Antoun, Esteban Diaz Leiva, Federico Caselli, Pablo Valledor Pellicer, André de Souza Andrade, and Nguyen Dang (nttd@st-andrews.ac.uk).

Bibliography

- [1] A. Biedenkapp, M. T. Lindauer, K. Eggensperger, F. Hutter, C. Fawcett, and H. H. Hoos. Efficient parameter importance analysis via ablation with surrogates. In S. P. Singh and S. Markovitch, editors, *Proceedings of the AAAI Conference on Artificial Intelligence*. AAAI Press, Feb. 2017. doi:10.1609/aaai.v31i1.10657.
- [2] M. Birattari. On the estimation of the expected performance of a metaheuristic on a class of instances. how many instances, how many runs? Technical Report TR/IRIDIA/2004-001, IRIDIA, Université Libre de Bruxelles, Belgium, 2004.
- [3] M. Birattari, Z. Yuan, P. Balaprakash, and T. Stützle. F-race and iterated F-race: An overview. In T. Bartz-Beielstein, M. Chiarandini, L. Paquete, and M. Preuss, editors, Experimental Methods for the Analysis of Optimization Algorithms, pages 311–336. Springer, Berlin, Germany, 2010. doi:10.1007/978-3-642-02538-9_13.
- [4] M. De Souza, M. Ritt, M. López-Ibáñez, and L. Pérez Cáceres. ACVIZ: A tool for the visual analysis of the configuration of algorithms with irace. *Operations Research Perspectives*, 8: 100186, 2021. doi:10.1016/j.orp.2021.100186.
- [5] M. De Souza, M. Ritt, and M. López-Ibáñez. Capping methods for the automatic configuration of optimization algorithms. *Computers & Operations Research*, 139:105615, 2022. doi: 10.1016/j.cor.2021.105615.
- [6] C. Fawcett and H. H. Hoos. Analysing differences between algorithm configurations through ablation. *Journal of Heuristics*, 22(4):431–458, 2016.
- [7] C. M. Fonseca, L. Paquete, and M. López-Ibáñez. An improved dimension-sweep algorithm for the hypervolume indicator. In *Proceedings of the 2006 Congress on Evolutionary Computation* (CEC 2006), pages 1157–1163. IEEE Press, Piscataway, NJ, July 2006. doi: 10.1109/CEC. 2006.1688440.
- [8] F. Hutter, H. H. Hoos, K. Leyton-Brown, and T. Stützle. ParamILS: an automatic algorithm configuration framework. *Journal of Artificial Intelligence Research*, 36:267–306, Oct. 2009. doi:10.1613/jair.2861.
- [9] F. Hutter, H. H. Hoos, and K. Leyton-Brown. Identifying key algorithm parameters and instance features using forward selection. In P. M. Pardalos and G. Nicosia, editors, Learning and Intelligent Optimization, 7th International Conference, LION 7, volume 7997 of Lecture Notes in Computer Science, pages 364–381. Springer, Heidelberg, 2013. doi:10.1007/978-3-642-44973-4 40.
- [10] F. Hutter, H. H. Hoos, and K. Leyton-Brown. An efficient approach for assessing hyperparameter importance. In E. P. Xing and T. Jebara, editors, *Proceedings of the 31st International Conference on Machine Learning, ICML 2014*, volume 32, pages 754–762, 2014. URL https://proceedings.mlr.press/v32/hutter14.html.

- [11] M. López-Ibáñez, J. Dubois-Lacoste, T. Stützle, and M. Birattari. The irace package, iterated race for automatic algorithm configuration. Technical Report TR/IRIDIA/2011-004, IRIDIA, Université Libre de Bruxelles, Belgium, 2011. URL http://iridia.ulb.ac.be/IridiaTrSeries/link/IridiaTr2011-004.pdf. Published in Operations Research Perspectives [12].
- [12] M. López-Ibáñez, J. Dubois-Lacoste, L. Pérez Cáceres, T. Stützle, and M. Birattari. The irace package: Iterated racing for automatic algorithm configuration. *Operations Research Perspectives*, 3:43–58, 2016. doi:10.1016/j.orp.2016.09.002.
- [13] M. López-Ibáñez, J. Branke, and L. Paquete. Reproducibility in evolutionary computation. *ACM Transactions on Evolutionary Learning and Optimization*, 1(4):1–21, 2021. doi: 10.1145/3466624.
- [14] C. C. McGeoch. Analyzing algorithms by simulation: Variance reduction techniques and simulation speedups. *ACM Computing Surveys*, 24(2):195–212, 1992. doi:10.1145/130844. 130853.
- [15] L. Pérez Cáceres, M. López-Ibáñez, H. H. Hoos, and T. Stützle. An experimental study of adaptive capping in irace. In R. Battiti, D. E. Kvasov, and Y. D. Sergeyev, editors, *Learning* and *Intelligent Optimization*, 11th International Conference, LION 11, volume 10556 of Lecture Notes in Computer Science, pages 235–250. Springer, Cham, Switzerland, 2017. doi: 10.1007/978-3-319-69404-7_17.
- [16] M. Schneider and H. H. Hoos. Quantifying homogeneity of instance sets for algorithm configuration. In Y. Hamadi and M. Schoenauer, editors, Learning and Intelligent Optimization, 6th International Conference, LION 6, volume 7219 of Lecture Notes in Computer Science, pages 190–204. Springer, Heidelberg, 2012. doi:10.1007/978-3-642-34413-8_14.

Appendix A Installing R

This section gives a quick R installation guide that will work in most cases. The official instructions are available at https://cran.r-project.org/doc/manuals/r-release/R-admin.html

A.1 GNU/Linux

You should install R from your package manager. On a Debian/Ubuntu system it will be something like:

```
sudo apt-get install r-base
```

Once R is installed, you can launch R from the Terminal and from the R prompt install the **irace** package (see Section 3.2).

A.2 OS X

You can install R directly from a CRAN mirror. ¹⁶ Alternatively, if you use homebrew, you can just brew the R formula from the science tap (unfortunately it does not come already bottled so you need to have Xcode ¹⁷ installed to compile it):

```
brew tap homebrew/science
brew install r
```

Once R is installed, you can launch R from the Terminal (or from your Applications), and from the R prompt install the **irace** package (see Section 3.2).

A.3 Windows

You can install R from a CRAN mirror. We recommend that you install R on a filesystem path without spaces, special characters or long names, such as $C:\R$. Once R is installed, you can launch the R console and install the **irace** package from it (see Section 3.2).

Appendix B targetRunner troubleshooting checklist

If the targetRunner script fails to return the output expected by irace, it can be sometimes difficult to diagnose where the problem lies. The more descriptive errors provided by your script, the easier it will be to debug it. If targetRunner enters an infinite loop, irace will wait indefinitely (see FAQ in Section 12.6). If you are using temporary files to redirect the output of your algorithm, check that these files are properly created. We recommend to follow the structure of the example file (target-runner) provided in \$IRACE_HOME/templates. The following error examples are based on that example file.

In case of failure of targetRunner, irace will print an error on its output describing which execution of targetRunner failed. Follow this checklist to detect where the problem is:

1. Make sure that your targetRunner script or program is at the specified location. If you see this error:

¹⁶https://cran.r-project.org/bin/macosx/

¹⁷Xcode download webpage: https://developer.apple.com/xcode/download/

¹⁸https://cran.r-project.org/bin/windows/

```
Error: == irace == target runner './tuning/target-runner' does not exist
```

it means that **irace** cannot find the target-runner file. Check that the file is at the path specified by the error.

2. Make sure that your targetRunner script is an executable file and the user running irace has permission to execute it. The following errors:

```
Error: == irace == target runner './tuning/target-runner' is a directory,
not a file
```

or

```
Error: == irace == target runner './tuning/target-runner' is not executable
```

mean that your targetRunner is not an executable file. In the first case, the script is a folder and therefore there must be a problem with the name of the script. In the second case, you must make the file executable, which in GNU/Linux can be done by:

```
chmod +x ./tuning/target-runner
```

3. If your targetRunner script calls another program, make sure it is at the location described in the script (variable EXE in the examples and templates). A typical output for such an error is:

```
Error: == irace == running command ''./tuning/target-runner' 1 8 676651103 ./tuning/Instances/1000-16.tsp --ras --localsearch 2 --alpha 4.03 --beta 1.89 --rho 0.02 --ants 37 --nnls 48 --dlb 0 --rasranks 15 2>\&1' had status 1 == irace == The call to target_runner_default was: ./tuning/target-runner 1 8 676651103 ./tuning/Instances/1000-16.tsp --ras --localsearch 2 --alpha 4.03 --beta 1.89 --rho 0.02 --ants 37 --nnls 48 --dlb 0 --rasranks 15 == irace == The output was:
Tue May 3 19:00:37 UTC 2016: error: ./bin/acotsp: not found or not executable (pwd: ./tuning/acotsp-arena)
```

You may test your script by copying the command line shown in the error and executing target-runner directly on the execution directory (execDir). In this case, the command line is:

```
./tuning/target-runner 1 8 676651103 ./tuning/Instances/1000-16.tsp --ras \
--localsearch 2 --alpha 4.03 --beta 1.89 --rho 0.02 --ants 37 --nnls 48 \
--dlb 0 --rasranks 15
```

This executes the targetRunner script as irace does. The output of this script must be only one number.

4. If your targetRunner file is an executable script in Python, R, Perl, Bash or some other interpreted programming language, make sure that the interpreter specified in the first line of the file exists at the correct location. For example, if the first line of target-runner.py is:

```
#|/usr/bin/python
```

Then make sure that /usr/bin/python exists and it is executable. Otherwise, you will get an error such as:

```
Error: == irace == error in running command
```

5. Check that your targetRunner script is actually returning one number as output. For example:

```
Error: == irace == The output of './tuning/target-runner 1 25 365157769 ./tuning/Instances/1000-31.tsp --ras --localsearch 1 --alpha 0.26 --beta 6.95 --rho 0.69 --ants 56 --nnls 10 --dlb 0 --rasranks 7' is not numeric! == irace == The output was: Solution: 24479793
```

In the example above, the output of target-runner is "Solution: 24479793", which is not a number. If target-runner is parsing the output of the target algorithm, you need to verify that the code only parses the solution cost value.

6. Check that your targetRunner script is creating the output files for your algorithm. If you see an error as:

```
== irace == The output was: Tue May 3 19:41:40 UTC 2016: error: c1-9.stdout: No such file or directory
```

The output file of the execution of your algorithm has not been created (check permissions) or has been deleted before the result can be read.

7. Other errors can produce the following output:

```
== irace == The output was: Tue May 3 19:49:06 UTC 2016: error: c1-23.stdout: Output is not a number
```

This might be because your targetRunner script is not executing your algorithm correctly. To further investigate this issue, comment out the line that eliminates the temporary files that saves the output of your algorithm. Similar to this one

```
rm -f "${STDOUT}" "${STDERR}"
```

Execute directly the targetRunner command-line that is provided in the error message, look in your execution directory for the files that are created. Check the .stderr file for errors and the .stdout file to see the output that your algorithm produces.

8. Some command within targetRunner may not be working correctly. In that case, you must debug the commands individually exactly as **irace** executes them. In order to find where the problem is, print the commands to a log file before executing them. For example:

```
echo "$EXE ${FIXED_PARAMS} -i $INSTANCE ${CONFIG_PARAMS}" >> ${STDERR}.log $EXE ${FIXED_PARAMS} -i $INSTANCE ${CONFIG_PARAMS} 1> ${STDOUT} 2> ${STDERR}
```

then look at the \$STDERR.log file corresponding to the targetRunner call that failed and execute/debug the last command there.

9. If the language of your operating system, the target-runner or the target algorithm is not English, irace may not be able to recognize the numbers generated by target-runner. We recommend that you run irace, the target-runner and the target algorithm under an English locale (or make sure that their languages and number format are compatible).

- 10. It is possible that transient bugs in the target algorithm are only visible when running within irace, and all commands within targetRunner appear to work fine when executed directly in the command-line outside irace. See FAQ in Section 12.4) for suggestions on how to detect such bugs.
- 11. If your targetRunner script works when running irace with parallel=0 but it fails when using higher number of cores, this may be due to any number of reasons:
 - If you submit jobs through a queuing system, the running environment when using the queuing system may not be the same as when you launch **irace** yourself. The queuing system may also send the job to different machines depending on the number of CPUs requested. One way to test this is to submit the failing execution of targetRunner to the queuing system, and specifically to any problematic machine.
 - When using MPI, some calls to targetRunner may run on different computers than the one running the master irace process. See FAQ in Section 12.7.
 - Does targetRunner read or create intermediate files? These files may cause a race condition when two calls to targetRunner happen at the same time. You have to make sure that parallel runs of targetRunner do not interfere with each other's files.
 - Maybe these files consume too much memory or fill the filesystem when there are simultaneous targetRunner calls? Moreover, queuing systems have stricter limits for computing nodes than for the submit/host node.
 - Does the machine or the queuing system impose any limits on number of processes or CPU/memory/filesystem usage per job? Such limits may only trigger when more than one process is executed in parallel, killing the targetRunner process before it has a chance to print anything useful. In that case, irace may not detect the the program finished unexpectedly, only that the expected output was not printed.

Appendix C targetEvaluator troubleshooting checklist

Even if targetRunner appears to work, the use of targetEvaluator may lead to other problems. The same checklist of targetRunner can be followed here. In addition, we list here other potential problems unique to targetEvaluator:

1. If targetEvaluator fails only in the second or later iteration, this may because output files or data generated by a previous call to targetRunner are missing. Elite configurations are never re-executed on the same instance and seed pair, that is, irace will call only once targetRunner for each pair of configuration ID and instance ID. However, targetEvaluator is always re-executed, which takes into account any updated information (normalization bounds, reference sets/points, best-known values, etc.). Thus, any files or data generated by targetRunner for a given configuration must remain available to targetEvaluator as long as that configuration is alive. The list of alive configurations is passed to targetEvaluator, which may decide then which data to keep or remove.

Appendix D Glossary

Parameter tuning: Process of searching good settings for the parameters of an algorithm under a particular tuning scenario (instances, execution time, etc.).

Scenario: Settings that define an instance of the tuning problem. These settings include the algorithm to be tuned (target), budget for the execution of the target algorithm (execution time, evaluations, iterations, etc.), set of problem instances and all the information that is required to perform the tuning.

Target algorithm: Algorithm whose parameters will be tuned.

Target parameter: Parameter of the target algorithm that will be tuned.

irace option: Configurable option of irace.

Elite configurations: Best configurations found so far by irace. New configurations for the next iteration of irace are sampled from the probabilistic models associated to the elite configurations. All elite configurations are also included in the next iteration.

\$IRACE_HOME: The filesystem path where **irace** is installed. You can find this information by opening an R console and executing:

```
system.file(package = "irace")
```

Appendix E NEWS

**If you are viewing this file on CRAN, please check [latest news on GitHub](https://github.com/MLopez-Ibanez/irace/blok# irace 4.1

- ## Major breaking changes
- * Recovery ('--recover-file') is currently broken (issue #76).
- * The `experiment` list passed to the `targetRunner` R function (see `target_runner_default()`) does not contain an element `switches`.

 This element can be obtained from `scenario\$parameters\$switches`.
- ## New features and improvements
- * Conditions that are always true because they depend on fixed parameters are replaced by a `TRUE` value to speed up their evaluation. This speed-up is only measurable with very large and complicated parameter space.
- * The options `src` and `target` of `ablation()` (or `--src` and `--target` of the command-line `ablation` tool) now accept a character string that points to a file containing a configuration that will be read with `readConfigurationsFile()`. This allows performing ablation between configurations not explored before.
- ## Fixes
- * Fixed some typos in the user guide. (@sbomsdorf)
- * Fixed several bugs in post-selection including `Error in if (any(left >= 0L)) { : missing value where TRUE/FALSE need
- * Fix bug in `ablation()` not calling `stop_parallel()`.

irace 4.0

- ## Major breaking changes
- * Requires R version >= 4.0
- * Logfiles `*.Rdata` use format version 3, which can only be read by R version >= 3.5.
- * The scenario options `forbiddenFile` and `forbiddenExps` have been removed and will give an error if present. Forbidden configurations are now specified in the parameter space description. See the example in `readParameters()`.
- * The scenario option `digits` has been removed and will give an error if present. The number of `digits` for real-valued parameters is now specified in the parameter space description. See the example in `readParameters()`.
- * The default value of the scenario option `trainInstancesDir` is now `""`.

 The previous default value of `"./Instances"` often caused confusion to users not using files as training instances.
- * The `scenario` object now includes the `parameters` object. Thus functions such as `irace()`, which previously took as arguments both `scenario` and `parameters`, now only take `scenario`. This also means that the log file `irace.Rdata` does not contain a separate `parameters` element since this element can now be found within `scenario`.
- * The default value of the scenario option `softRestartThreshold` is now 0.0001 and does not depend on `digits`.
- * The command-line executables `irace` and `ablation` (`irace.exe` and `ablation.exe` in Windows) will load the version of the `irace` package that is found in the same path where the executables are. In earlier versions, the executables will always load the version found via `base::.libPaths()`. This change allows installing multiple versions of the irace package in different locations and each executable will use its corresponding version. The correct location can be verified by looking at the line `"installed at:"` printed in the output.
- * Adaptive capping is now enabled by default if `maxTime > 0` and `boundMax > 0`.

 It can be disabled with `--capping 0` in the command-line options or `capping=0` in the scenario options. See [Pérez-Cáceres, Manuel López-Ibáñez)
- * The scenario option `targetRunnerLauncherArgs`, introduced in version 3.5, was removed and replaced by `targetCmdline`, which is more flexible (fixes #38). Please see the user-guide for details.
- * Command-line options in joined form, given as `"--log-file= --check"`, without any argument after the `'='` will be interpreted as an empty argument, equivalent to using `logFile=""` in `scenario.txt`.
- * irace will now give an error if you try to recover from a file generated by a different version of irace, since such attempts typically end up in errors that are difficult to understand.
- * irace warns about using `'&&'` and `'||'` instead of `'&'` and `'|'` in parameter conditions and forbidden expressions. A future version of irace will reject those uses as errors.
- * The internal function `irace.reload.debug()` has been removed. Use `devtools::reload()` instead.

- * The column `"instance"` of the `instancesList` data frame stored in the logFile has been renamed to `"instanceID"`. This data frame should not be accessed directly. Instead use the new function `get_instanceID_seed_pairs()`.
- * Using `maxTime > 0` with `elitist=0` now gives a clear error rather than fail later. (fix #65, reported by @DEOCH)
- * `path_rel2abs()` will not expand symlinks to avoid problems with Python's venv. (fix #64, reported by @DEOCH)
- * Expansion of `'~'` in Windows now follows the definition of `fs::path_expand()` rather than `base::path.expand()`.
- * irace is now more strict in enforcing runtime bounds given with `scenario\$boundMax` and will stop with an error if the `target-runner` reports a runtime larger than the given bound.
- * All functions that contained a period (`'.'`) in the name have been renamed to use `'_'` instead.
- * The periods (`'.'`) in the arguments of `scenario\$targetRunnerParallel` and `scenario\$targetEvaluator` have also been replaced by `'_'`.
- * The environment `.irace` that was available in the log file under `iraceResults\$state\$.irace` is replaced directly by `iraceResults\$state`. It contains similar information but some entries have been renamed. For example, the `experimentLog` data frame is now called `experiment_log` and it is a ['data.table'](https://r-datatable.com).
- * The interface of `psRace()` has been simplified.
- * `irace` will automatically execute a post-selection race (`psRace()`) using any remaining budget (currently only when `maxTime == 0`). To disable this behavior, set the scenario option `postselection` (`--postselection`) to `0`.

New features and improvements

- * `sampleUniform()` and `sampleModel()` are significantly faster thanks to using [`data.table`](https://r-datatable.com
- * Initial configurations are sampled using Sobol low-discrepancy sequences using `spacefillr::generate_sobol_set()`. The sequences using `spacefillr::generate_sobol_set()`.
- * Parameter spaces can be constructed programmatically using `parametersNew()`. See the documentation for details.
- * Ablation will report configurations that produced the same results, which indicates parameter values that have the same effect on the target algorithm, possibly indicating a bug in the target algorithm.
- * New option `instancesFile` of `ablation()` for using either the training instances, the test instances or reading instances from a given file.
- * New option `nrep` of `ablation()` specifies the number of replications per instance used in `"full"` ablation. It replaces the previous parameter `n_instances`, whose definition was more difficult to use correctly.
- $\boldsymbol{\ast}$ Matrix operations are faster thanks to 'matrixStats'.
- * New scenario option `blockSize` for defining blocks of instances.

 Configurations are only eliminated after evaluating a complete block and never in the middle of a block. This is useful for scenarios when there are clearly defined instance classes and the best configuration should be balanced among them. In that case, `trainInstancesFile` should be written so that each block contains one instance of each class and `blockSize` is set to the number of classes.

- * New scenario option `targetRunnerTimeout`: Timeout in seconds of any `targetRunner` call (only applies to `target-runner` executables not to R functions).
- * `plotAblation()` has several new options:
 - `type='rank'` to plot ranks per instance instead of raw cost values.
 - `n` to limit the number of parameters shown in the plot.
 - `width` replaces `pdf.width`.
 - `height` sets the height of the plot in the PDF file.
- * The previously internal function `check.output.target.runner` is renamed to `check_output_target_runner` and exported to allow users who write their own `targetRunnerParallel` to check the output and repair it if possible.

 (Devao Chen)
- * New functions `read_ablogfile()`, `has_testing_data()`, `irace_summarise()`.
- * New functions `get_random_seed()`, `set_random_seed()`, `restore_random_seed()` useful for writing `targetRunner` functions in R.
- * New function `get_instanceID_seed_pairs()` to get the pairs of instanceID and random seed used during the races (and optionally the actual instances).
- * The `parameters` object now stores the number of `digits` (decimal places after the point) for each parameter of type `r`. As a result, the `repairConfiguration` function (see `defaultScenario()`) only needs two arguments: `configuration` and `parameters`. See examples in the user-guide.
- * `readScenario()` (and command-line irace) do not require a `scenario.txt` file.

 (Contributed by @DEOCH)
- * `read_pcs_file()` now supports forbidden configurations.
- * When testing, `irace` now prints the random seed used for each instance as an additional column.
- * The package provides a new executable `target-runner-dummy` (or `target-runner-dummy.exe` in Windows) for the purposes of testing. It may also be useful for understanding the typical setup of `irace`.
- * New scenario option `minExperiments` to set a minimum budget of runs. (proposed by @Saethox, fixes #58)
- * New function `multi_irace()` for executing multiple runs of irace with the same or different scenarios and parameters, possibly in parallel.

 (Contributed by @Saethox)

Fixes

- * `ablation_cmdline()` and `plotAblation()` no longer create an empty `Rplots.pdf` file when specifying an output PDF :
- * Fix #66: when using `maxTime > 0`, irace estimates the time per run by executing 2 configurations on `firstTest` instances and adjusts `boundMax` to not go over `budgetEstimation`. This may result in a smaller `boundMax` than before. To reduce this impact, the default value of `budgetEstimation` is now `0.05` instead of `0.02`.

(Manuel López-Ibáñez, reported by @DEOCH)

* Fix #55: Configurations provided may use `<NA>` in addition to `NA` to denote the missing value of a disabled parameter.

(Manuel López-Ibáñez, reported by @TheIronBorn)

* Fix #44: irace now will give an error if the domain of real-valued (r) parameters would change depending on the value of `'digits'`. The solution is to increase the value of `'digits'` or adjust the domain.

(Manuel López-Ibáñez, reported by @mb706)

- * If scenario option `targetRunnerParallel` is set, irace no longer tries to initialize a parallel environment or setup MPI. It is now the responsibility of the user to do that before calling irace or within the function assigned to `targetRunnerParallel`.
- * irace no longer sets `option(error=utils::recover())` in debug mode to avoid issues when calling irace from Python. The user can set this if desired.
- st Fix bug failing to restart with parameters that have dependent domains.
- * Fix bug with `sampleInstances=FALSE` that could re-evaluate the same (instance, seed) pair more than once.
- * Fix bug when using `targetRunnerLauncher` and `targetRunner` contain whitespace.
- * Fix bug in `ablation_cmdline()` about missing `scenario` object.
- * `ablation()` will now save and restore the previous random seed.
- * `ablation()` will detect if the logfile (e.g., `irace.Rdata`) is incomplete.
- \ast `readConfigurationsFile()` now handles parameters with dependent domains.
- * Fix #71: Ensure `".ID."` is the first column in `checkTargetFiles()` (Manuel López-Ibáñez, reported by @ivan1arriola)
- # irace 3.5
- ## New features and improvements
- * Handling of dependent parameter domains: These should be specified in the parameter domain definition and, for now, only numerical parameter can define dependent domains. A numerical domain can be dependent on one bound, e.g. `(1, "param1*2")`, where the dependent bound can include basic arithmetic operators. (Leslie Pérez Cáceres, Manuel López-Ibáñez)
- * The package now provides an `ablation` executable (`ablation.exe` in Windows) that makes easier to perform ablation analysis without having any R knowledge.
- * The interface to functions `ablation()` and `plotAblation()` has been simplified. The `ablation()` function now allows overriding scenario settings. The `plotAblation()` function will not create the plot if the ablation log does not contain a complete ablation.

(Manuel López-Ibáñez)

* The argument `n.instances` of `ablation()` has been renamed to `n_instances` and it is now a factor that multiplies `scenario\$firstTest`.

(Manuel López-Ibáñez)

* New command-line option `--quiet` to run without producing any output except errors (also available as a scenario option).

- st New command-line option `--init` to initialize a scenario. (Deyao Chen)
- * Added support for HTCondor cluster framework to `--batchmode`.

(Filippo Bistaffa)

- * `--check` now also check the contents of `configurationsFile` and runs configurations provided via `initConfigurations`.
 - (Manuel López-Ibáñez, reported by Andreea Avramescu)
- * New scenario options `targetRunnerLauncher` and `targetRunnerLauncherArgs` to help in cases where the target-runner must be invoked via another software with particular options (such as `python.exe` in Windows).

 (Manuel López-Ibáñez)
- * New scenario option `minMeasurableTime`.

(Manuel López-Ibáñez)

* An error is produced if a variable set in the scenario file is not known to irace. If your scenario file contains R code, then use variable names beginning with a dot `'.'`, which will be ignored by irace.

(Manuel López-Ibáñez)

- * Plotting functions have been moved to the new package
 [iraceplot](https://auto-optimization.github.io/iraceplot/). In particular,
 `configurationsBoxplot()` is replaced by `iraceplot::boxplot_training()` and
 `iraceplot::boxplot_test()`; `parallelCoordinatesPlot()` is replaced by
 `iraceplot::parallel_cat()` and `iraceplot::parallel_coord()`; and
 `parameterFrequency()` is replaced by `iraceplot::sampling_frequency()`.

 (Leslie Pérez Cáceres, Manuel López-Ibáñez)
- * The user-guide now contains a detailed section on "Hyper-parameter optimization of machine learning methods".

(Manuel López-Ibáñez)

* When `testType="F-test"` and only two configurations remain, the elimination test now uses the pseudo-median estimated by the Wilcoxon signed-rank test to decide which configuration is the best one instead of comparing the median difference.

(Manuel López-Ibáñez)

* New functions `testing_fromlog()` and `testing_fromfile()` for independently executing the testing phase. The function `testing.main()` was removed as it is superseded by the new ones.

(Manuel López-Ibáñez)

- * New function `read_logfile()` to easily read the log file produced by irace. (Manuel López-Ibáñez)
- * New function `printParameters()` that prints a parameters R object as a valid input text.

 (Manuel López-Ibáñez)
- * `irace2pyimp` moved to its own R package.

(Manuel López-Ibáñez)

- * Generating the file `irace.Rdata` may be disabled by setting `logFile=""`.

 (Manuel López-Ibáñez, reported by Johann Dreo)
- * `path_rel2abs()` and `checkParameters()` are now exported so that other packages may use them.

- * `path_rel2abs()` also searches in system paths. (Manuel López-Ibáñez)
- * `readConfigurationsFile()` will now detect duplicated configurations and error. (Manuel López-Ibáñez)

- * The interface to functions `getFinalElites()`, `getConfigurationById()` and `getConfigurationByIteration()` has been simplified.
- * The package provides a `irace.sindef` file that may be used for building a standalone container of irace using Singularity. See the `README.md` file for instructions. (Contributed by Johann Dreo)
- * New example `examples/target-runner-python/target-runner-python-win.bat` contributed by Levi Ribeiro.
- * New helper script in `bin/parallel-irace-slurm` to launch `irace` in [SLURM](https://slurm.schedmd.com/) computer clu (Manuel López-Ibáñez)
- * Rename `scenario.update.paths()` to `scenario_update_paths()`. The old name is deprecated. (Manuel López-Ibáñez)

Fixes

- * Correctly handle clear out-performance cases despite strong bi-modality.

 (Reported by Nguyen Dang,
 fixed by Manuel López-Ibáñez)
- * Fix error when recovering from a parallel run on Windows.

 (Manuel López-Ibáñez, reported by Tarek Gamal)
- * `testNbElites` now controls how many iteration elites are tested when `testIterationElites=1`. This is the documented behavior in the user guide.

 (Manuel López-Ibáñez, reported by Marcelo de Souza)
- * Fixes to the Matlab example. (Manuel López-Ibáñez)
- * The default of `testType` is now set to `t-test` when capping is enabled.

 (Manuel López-Ibáñez, reported by Jovana Radjenovic)
- * Fix various issues in the user guide.

 (Manuel López-Ibáñez, reported by Jovana Radjenovic)
- st Remove duplicated elites.

(Manuel López-Ibáñez, reported by Federico Naldini)

- * Fix (#7): warnings with partial matched parameters.

 (Manuel López-Ibáñez, reported by Marc Becker)
- * Fix (#10): wrong assert with `elitist=0`. (Manuel López-Ibáñez)
- * Fix (#12): irace can be run with [FastR](https://www.graalvm.org/22.1/docs/getting-started/#run-r).
- * Fix (#13): Maximum number configurations immediately rejected reached.

 (Manuel López-Ibáñez)
- * Fix: when setting the scenario file in the command-line, `scenarioFile` was not set correctly. The correct scenario was used, however, the debug output and the value stored in the log / recovery file was wrong.

 (Manuel López-Ibáñez, reported by Richard Schoonhoven)
- * With `sampleInstances = FALSE`, elitist irace does not change the order of instances already seen. However, if you want to make sure that the order of the instances is enforced, you also need to set `elitistNewInstances=0`.
- * The function `irace.usage()` was removed. It was not really useful for R users as the same result can be obtained by calling `irace.cmdline("--help")`.

```
* Fix CRAN error on Solaris.
# irace 3.4 (30/03/2020)
 * `irace2pyimp` function and executable (`irace2pyimp.exe` on Windows) to
  convert .Rdata files generated by irace to the input files required by the
   parameter importance analysis tool PyImp
   (https://github.com/automl/ParameterImportance).
                                              (Nguyen Dang, Manuel López-Ibáñez)
 \boldsymbol{\ast} Initial configurations may also be provided directly in R using
   `scenario$initConfigurations`
                                                    (Manuel López-Ibáñez)
 st Rdata files are saved in version 2 to keep compatibility with older R
                                                    (Manuel López-Ibáñez)
 * Fix invalid assert with ordered parameters:
                                                       (Leslie Pérez Cáceres)
    value >= 1L && value <= length(possibleValues) is not TRUE</pre>
 * The `irace` executable (`irace.exe` on Windows) is a compiled binary instead
  of a script. On Windows, `irace.exe` replaces `irace.bat`
                                                    (Manuel López-Ibáñez)
 \ast `inst/examples/Spear` contains the Spear (SAT solver) configuration scenario.
                                                    (Manuel López-Ibáñez)
 * Fixed bug when reporting minimum `maxTime` required.
                                            (Reported by Luciana Salete Buriol,
                                            fixed by Manuel López-Ibáñez)
 * Fixed bug detected by assert:
    all(apply(!is.na(elite.data$experiments), 1, any)) is not TRUE
     (Reported by Maxim Buzdalov, fixed by Manuel López-Ibáñez)
# irace 3.3 (26/04/2019)
 * Fix buggy test that breaks CRAN.
                                                       (Manuel López-Ibáñez)
\ast Do not print "23:59:59" when wall-clock time is actually close to zero.
                                                         (Manuel López-Ibáñez)
# irace 3.2 (24/04/2019)
 * Fix `irace --check --parallel 2` on Windows.
                                                         (Manuel López-Ibáñez)
```

irace 3.4.1 (31/03/2020)

* `NEWS` converted to markdown.

* Values of real-valued parameter are now printed with sufficient precision to satisfy `digits` (up to `digits=15`).

(Manuel López-Ibáñez)

- * `irace --check` will exit with code 1 if the check is unsuccessful (Manuel López-Ibáñez)
- * Print where irace is installed with `--help`. (Manuel López-Ibáñez)
- * irace will now complain if the output of `target-runner` or `target-evaluator` contains extra lines even if the first line of output is correct. This is to avoid parsing the wrong output. Unfortunately, this may break setups that relied on this behavior. The solution is to only print the output that irace expects.

(Manuel López-Ibáñez)

- * Completely re-implement `log` parameters to fix several bugs. Domains that contain zero or negative values are now rejected.

 (Leslie Pérez Cáceres, Manuel López-Ibáñez)
- * New option `aclib=` (`--aclib 1`) enables compatibility with the GenericWrapper4AC (https://github.com/automl/GenericWrapper4AC/) used by AClib (http://aclib.net/). This is EXPERIMENTAL. `--aclib 1` also sets digits to 15 for compatibility with AClib defaults.

(Manuel López-Ibáñez)

* Fix printing of output when capping is enabled.

(Manuel López-Ibáñez)

- * `checkTargetFiles()` (`--check`) samples an instance unless `sampleInstances` is FALSE. (Manuel López-Ibáñez)
- * Fix symbol printed in elimination test. (Manuel López-Ibáñez)
- * Use `dynGet()` to find `targetRunner` and `targetEvaluator`.

 As a result, we now require R >= 3.2.

(Manuel López-Ibáñez)

* All tests now use `testthat`.

(Manuel López-Ibáñez)

- * New function `scenario.update.paths()`
- (Manuel López-Ibáñez)
- * Fix assert failure that may happen when `elitistNewInstances` is larger than `firstTest`. Reported by Jose Riveaux. (Manuel López-Ibáñez)
- * Fix bug in `checkTargetFiles()` (`--check`) with capping.

(Leslie Pérez Cáceres)

- * Clarify a few errors/warnings when `maxTime > O`.

 (Manuel López-Ibáñez, suggested by Haroldo Gambini Santos)
- # irace 3.1 (12/07/2018)
- * Use testthat for unit testing.

(Manuel López-Ibáñez)

* Allow instances to be a list of arbitrary R objects (`mlr` bugfix).

irace 3.0 (05/07/2018)

* irace now supports adaptive capping for computation time minimization. The default value of the `testType` option is t-test when adaptive capping is enabled. Please see the user-guide for details.

(Leslie Pérez Cáceres, Manuel López-Ibáñez)

- * The package contains an `ablation()` function implementing the ablation method for parameter importance analysis by Fawcett and Hoos (2016). (Leslie Pérez Cáceres, Manuel López-Ibáñez)
- * New option `postselection` executes a post-selection race.

(Leslie Pérez Cáceres)

- * At the end of each race, if the race stops before evaluating all instances seen in previous races, then the best overall may be different than the best of the race. We now print the best overall (best-so-far). Elites evaluated on more instances are considered better than those evaluated on fewer. (Manuel López-Ibáñez, Leslie Pérez Cáceres)
- * Last active parameter values of numerical parameters ('i' and 'r') are carried by the sampling model. When a value must be assigned and the parameter was previously not active, the sampling is performed around the last value. (Leslie Pérez Cáceres, Manuel López-Ibáñez)
- * R help pages are now generated with Roxygen2. (Leslie Pérez Cáceres, Manuel López-Ibáñez)

- * The user guide documents `--version`, `--help`, and `--check`. (Manuel López-Ibáñez)
- * A return value of `Inf` from `targetRunner`/`targetEvaluation` results in the immediate rejection of the configuration without any further evaluation. This is useful for handling unreliable or broken configurations that should not stop irace. (Manuel López-Ibáñez)
- * Numerical parameters may be sampled on a logarithmic scale using `i,log` (Alberto Franzin) or `r,log`.
- * New `target-runner.bat` for Windows contributed by André de Souza Andrade.
- * Fixed all shell scripts calling functions before defining them, which is not portable.

(Manuel López-Ibáñez)

* Fixed `--parallel` bug in Windows that resulted in `Error in checkForRemoteErrors(val)`.

(Manuel López-Ibáñez)

* Improve error message when no training instances are given.

(Manuel López-Ibáñez)

- # irace 2.4 (03/08/2017)
- * The output of irace now specifies in which order, if any, configurations are printed.

(Manuel López-Ibáñez, suggested by Markus Wagner)

* Several fixes for handling paths in Windows.

* `readConfigurationsFile()` now has a `text=` argument, which allows reading configurations from a string.

(Manuel López-Ibáñez)

* User-provided functions (targetRunner, targetEvaluator and repairConfiguration) and user-provided conditions for forbidden configurations are now byte-compiled when read, which should make their evaluation noticeably faster.

(Manuel López-Ibáñez)

* The argument `'experiment'` passed to the R function `targetRunner` does not contain anymore an element `'extra.params'`. Similarly, the `'scenario'` structure does not contain anymore the elements `'instances.extra.params'` and `'testInstances.extra.params'`. Any instance-specific parameters values now form part of the character string that defines an instance and it is up to the user-defined `targetRunner` to parse them appropriately. These changes make no difference when targetRunner is an external script, or when instances and instance-specific parameter values are read from a file.

(Manuel López-Ibáñez)

irace 2.3

* Fix bug that will cause `iraceResults\$experimentLog` to count calls to `targetEvaluator` as experiments, even if no call to `targetRunner` was performed. This does not affect the computation of the budget consumed and, thus, it does not affect the termination criteria of irace. The bug triggers an assertion that terminates irace, thus no run that was successful with version 2.2 is affected.

(Manuel López-Ibáñez)

irace 2.2

- * Command-line parameters are printed to stdout (useful for future replications). (Manuel López-Ibáñez, suggested by Markus Wagner)
- * Users may provide a function to repair configurations before being evaluated. See the scenario variable repairConfiguration.

(Manuel López-Ibáñez)

- * The option `--sge-cluster` (`sgeCluster`) was removed and replaced by `--batchmode` (`batchmode`). It is now the responsibility of the target-runner to parse the output of the batch job submission command (e.g., `qsub` or `squeue`), and return just the job ID. Values supported are: "sge", "torque", "pbs" and "slurm". (Manuel López-Ibáñez)
- * The option `--parallel` can now be combined with `--batchmode` to limit the number of jobs submitted by irace at once. This may be useful in batch clusters that have a small queue of jobs.

(Manuel López-Ibáñez)

* New examples under `inst/examples/batchmode-cluster/`.

(Manuel López-Ibáñez)

* It is now possible to include scenario definition files from other scenario files by using:

```
```R
eval.parent(source("scenario-common.txt", chdir = TRUE, local = TRUE))
```

This feature is VERY experimental and the syntax is likely to change in the future. (Manuel López-Ibáñez)

- \* Fix a bug that re-executed elite results under some circumstances. (Leslie Pérez Cáceres)
- \* Restrict the number of maximum configurations per race to 1024. (Leslie Pérez Cáceres)
- \* Do not warn if the last line in the instance file does not terminate with a newline. (Manuel López-Ibáñez)
- \* Fix bug when `deterministic == 1`. (Manuel López-Ibáñez, Leslie Pérez Cáceres)
- \* Update manual and vignette with details about the expected arguments and return value of `targetRunner` and `targetEvaluator`. (Manuel López-Ibáñez)
- \* Many updates to the User Guide vignette. (Manuel López-Ibáñez)
- \* Fix `\dontrun` example in `irace-package.Rd` (Manuel López-Ibáñez)
- \* Fix bug: If testInstances contains duplicates, results of testing are not correctly saved in `iraceResults\$testing\$experiments` nor reported correctly at the end of a run. Now unique IDs of the form `1t, 2t, ...` are used for each testing instance. These IDs are used for the rownames of `iraceResults\$testing\$experiments` and the names of the `scenario\$testInstances` and `iraceResults\$testing\$seeds` vectors. (Manuel López-Ibáñez)
- \* Fix bug where irace keeps retrying the `target-runner` call even if it succeeds. (Manuel López-Ibáñez)
- \* New command-line parameter
- --only-test FILE

which just evaluates the configurations given in FILE on the testing instances defined by the scenario. Useful if you decide on the testing instances only after running irace. (Manuel López-Ibáñez)

- \* Bugfix: When using `maxTime != 0`, the number of experiments performed may be miscounted in some cases. (Manuel López-Ibáñez)
- # irace 2.1
- \* Fix CRAN errors in tests. (Manuel López-Ibáñez)
- \* Avoid generating too many configurations at once if the initial time estimation is too small. (Manuel López-Ibáñez)
- # irace 2.0
- \* Minimum R version is 2.15.
- \* Elitist irace by default, it can be disabled with parameter `--elitist 0`. (Leslie Pérez Cáceres, Manuel López-Ibáñez)
- \* The parameter `--test-type` gains two additional values: (Manuel López-Ibáñez)
  - `t-test-bonferroni` (t-test with Bonferroni's correction for multiple comparisons),
  - `t-test-holm` (t-test with Holm's correction for multiple comparisons)

```
* MPI does not create log files with `--debug-level 0`.
 (Manuel López-Ibáñez)
 * For simplicity, the `parallel-irace-*` scripts do not use an auxiliary `tune-main` script. For customizing them, make a copy and edit them
 (Manuel López-Ibáñez)
* New parameters: (Manuel López-Ibáñez)
--target-runner-retries : Retry target-runner this many times in case of error.
 * We print diversity measures after evaluating on each instance:
 (Leslie Pérez Cáceres)
 - Kendall's W (also known as Kendall's coefficient of concordance) If 1,
 all candidates have ranked in the same order in all instances. If 0, the
 ranking of each candidate on each instance is essentially random.
 W = Friedman / (m * (k-1))
 - Spearman's rho: average (Spearman) correlation coefficient computed on the
 ranks of all pairs of raters. If there are no repeated data values, a
 perfect Spearman correlation of +1 or -1 occurs when each of the variables
 is a perfect monotone function of the other.
 st Many internal and external interfaces have changed. For example, now we
 consistently use 'scenario' to denote the settings passed to irace and 'configuration' instead of 'candidate' to denote the parameter settings
 passed to the target algorithm. Other changes are:
 parameters$boundary -> parameters$domain
 hookRun
 -> targetRunner
 hookEvaluate
 -> targetEvaluator
 tune-conf
 -> scenario.txt
 instanceDir
 -> trainInstancesDir
 instanceFile
 -> trainInstancesFile
 testInstanceDir
 -> testInstancesDir
 testInstanceFile
 -> testInstancesFile
 * Minimal example of configuring a MATLAB program
 (thanks to Esteban Diaz Leiva)
 * Paths to files or directories given in the scenario file are relative to the
 scenario file (except for `--log-file`, which is an output file and it is
 relative to `--exec-dir`). Paths given in the command-line are relative to the
 current working directory. Given
```bash
      $ cat scenario/scenario.txt
      targetRunner <- "./target-runner"</pre>
```

\$ irace -s scenario/scenario.txt

irace will search for `"./target-runner"`.

irace will search for `"./scenario/target-runner"`, but given

\$ irace -s scenario/scenario.txt --target-runner ./target-runner

- * New command-line wrapper for Windows installed at `system.file("bin/irace.bat", package="irace")`
 (thanks to Anthony Antoun)
- * Budget can be specified as maximum time (`maxTime`, `--max-time`) consumed by the target algorithm. See the documentation for the details about how this is handled.

 (Leslie Pérez Cáceres, Manuel López-Ibáñez)

irace 1.07

- * The best configurations found, either at the end or at each iteration of an irace run, can now be applied to a set of test instances different from the training instances. See options `testInstanceDir`, `testInstanceFile`, `testNbElites`, and `testIterationElites`. (Leslie Pérez Cáceres, Manuel López-Ibáñez)
- * The R interfaces of `hookRun`, `hookEvaluate` and `hookRunParallel` have changed. See `help(hook.run.default)` and `help(hook.evaluate.default)` for examples of the new interfaces.
- * Printing of race progress now reports the actual configuration and instance IDs, and numbers are printed in a more human-readable format. (Leslie Pérez Cáceres, Manuel López-Ibáñez)
- * Reduce memory use for very large values of `maxExperiments`. (Manuel López-Ibáñez, thanks to Federico Caselli for identifying the issue)
- * New option `--load-balancing` (`loadBalancing`) for disabling load-balancing when executing jobs in parallel. Load-balancing makes better use of computing resources, but increases communication overhead. If this overhead is large, disabling load-balancing may be faster.

 (Manuel López-Ibáñez, thanks to Federico Caselli for identifying the issue)
- * The option `--parallel` in Windows now uses load-balancing by default. (Manuel López-Ibáñez)
- * The wall-clock time after finishing each task is printed in the output.

 (Manuel López-Ibáñez, thanks to Federico Caselli for providing an initial patch)

irace 1.06

- * Fix bug that could introduce spurious whitespace when printing the final configurations. (Manuel López-Ibáñez)
- * Fix bug if there are more initial candidates than needed for the first race. (Leslie Pérez Cáceres, Manuel López-Ibáñez)
- $\boldsymbol{\ast}$ New configuration options, mainly for R users:
 - `hookRunParallel`: Optional R function to provide custom parallelization of `hook.run`.
 - `hookRunData`: Optional data passed to `hookRun`. This is ignored by the default `hookRun` function, but it may be used by custom `hookRun` R functions to pass persistent data around. (Manuel López-Ibáñez)

irace 1.05

* New option `--version`. (Manuel López-Ibáñez)

- * Terminate early if there is no sufficient budget to run irace with the given settings. (Manuel López-Ibáñez)
- * The option `--parallel` (without `--mpi`) now works under Windows. (Manuel López-Ibáñez, thanks to Pablo Valledor Pellicer for testing
- * Improved error handling when running under Rmpi. Now irace will terminate as soon as the master node detects at least one failed slave node. This avoids irace reporting two times the same error. Also, irace will print all the unique errors returned by all slaves and not just the first one. (Manuel López-Ibáñez)
- * Forbidden configurations may be specified in terms of constraints on their values. Forbidden configurations will never be evaluated by irace. See `--forbidden-file` and `inst/templates/forbidden.tmpl`. (Manuel López-Ibáñez)
- * New option `--recovery-file` (`recoveryFile`) allows resuming a previous irace run. (Leslie Pérez Cáceres)
- * The confidence level for the elimination test is now configurable with parameter `--confidence`. (Leslie Pérez Cáceres)
- st Much more robust handling of relative/absolute paths. Improved support for Windows. (Leslie Pérez Cáceres, Manuel López-Ibáñez)
- * Provide better error messages for incorrect parameter descriptions. (Manuel López-Ibáñez) Examples:

```
x "" i (0, 0)
                        # lower and upper bounds are the same
x "" r (1e-4, 5e-4) # given digits=2, ditto
x "" i (-1, -2)  # lower bound must N
x "" c ("a", "a")  # duplicated values
                        # lower bound must be smaller than upper bound
```

- * Print elapsed time for calls to hook-run if `debugLevel >=1`. (Manuel López-Ibáñez)
- * `examples/hook-run-python/hook-run`: A multi-purpose `hook-run` written in Python. (Franco Mascia)
- * Parallel mode in an SGE cluster (`--sge-cluster`) is more robust. (Manuel López-Ibáñez)
- # irace 1.04
- * Replace obsolete package multicore by package parallel (requires $R \ge 2.14.0$)
- * Use load-balancing (`mc.preschedule = FALSE`) in `mclapply`.
- # irace 1.03
- * Use `reg.finalizer` to finish Rmpi properly without clobbering `.Last()`.
- * Remove uses of deprecated `as.real()`.
- * Nicer error handling in `readParameters()`.

- * Add hypervolume (multi-objective) example.
- $\boldsymbol{\ast}$ Fix several bugs in the computation of similar candidates.
- # irace 1.02
- * More concise output.
- $\boldsymbol{\ast}$ The parameters `expName` and `expDescription` are now useless and they were removed.
- * Faster computation of similar candidates (Jeremie Dubois-Lacoste and Leslie Pérez Cáceres).
- * Fix bug when saving instances in `tunerResults\$experiments`.
- * `irace.cmdline ("--help")` does not try to quit R anymore.
- # irace 1.01
- * Fix bug caused by file.exists (and possibly other functions)
 not handling directory names with a trailing backslash or slash on
 Windows
- * Fix bug using per-instance parameters (Leslie Pérez Cáceres).
- * Fix bug when reading initial candidates from a file.